Evaluation of quality characteristics of composite cake prepared from mixed jackfruit seed flour and wheat flour

S. A. Khan, M. N. Saqib* and M. A. Alim

Department of Food Technology and Rural Industries, Bangladesh Agricultural University, Mymensingh-2202, Bangladesh, *E-mail: saqib.fe@gmail.com

Abstract

In this study, attempt was taken to increase the functionality of cake by substituting wheat flour with 10%, 20%, and 30% jackfruit seed flour (JSF). JSF contained 6.29% moisture, 13.23% protein, 3.09% crude fibre, 73.42% carbohydrates, 2.72% ash and 1.25% fat, and wheat flour contained 12.86% moisture, 1.2% ash, 10.76% protein, 1.32% fat, 1.4% crude fibre and 72.46% carbohydrate. Three cake samples were prepared with composite flour (JSF and wheat flour)mixed with other ingredients and compared with a control sample. The specific volume of cake for 20% substitution was higher than that of all other cakes. The crust and the crumb characteristics changed with the incorporation of JSF. Proximate composition of the cakes like carbohydrate, ash, fibre and protein increased with the substitution of JSF, butfat and protein decreased. Nutritionally, composite cakes with different levels of JSF were found better than control sample. In sensory tests, significant changes were found in color, flavour, texture and taste, and overall acceptability of cakes were observed with the increase of substitution. However, cake with 10% JSF incorporation got the highest acceptability by the panelists.

Keywords: Jackfruit seed flour, Cake, Quality

Introduction

Now a day, bakery products have drawn the attention of scientists for their wider application as functional food because of having a scope for substituting root, tuber, leaf, legume, etc. as a potential alternative to wheat flour. Demand for bakery products is increasing at the rate of 10.07% per annum (Kamaljit *et al.*, 2010). Many innovations have already been seen in bakeries for adding value to their products. Breads and cakes with herbal incorporation like carrot pomace are available in the market (Upadhyay *et al.*, 2008; Vassallo *et al.*, 2009). Singh *et al.* (2006) described Pearl millet incorporation in cake or even the herb shatavari (*Asparagus racemosus*) was utilized (Singh *et al.*, 2014). These substitutions result in a significant change to the nutritional and qualitative properties of finished products, specially the fiber content, which directly influences functional properties like increased water holding, gel forming, stabilizing, texturizing and thickening capacities (Kunzek *et al.*, 2002;Dikeman *et al.*, 2006).

Jackfruit (*Artocarpus heterophyllus*), a member of the family Moraceae, is a popular fruit of the tropics. It grows widely and abundantly in India, Bangladesh (Rahman *et al.*, 1999), South-East Asia and in the evergreen forest zone of West Africa (Burkil, 1997). The fruit consists of edible bulbs of yellow-flesh, rind and seeds. It is either eaten directly or processed to chips and snacks for later consumption.

Seeds make up around 10 to 15% of the total fruit weight (30-365/fruit) and have high carbohydrate and protein contents (Ocloo *et al.*, 2010). People in the subcontinent eat this seed at boiled or roasted state. As the seed readily germinates, it is difficult to store it with present storage facilities in many under developed countries. As a result, a huge amount of jackfruit seed is wasted without consuming. But the seeds could be easily blended with traditional wheat flour to prepare more nutritious bakery items like breads, cakes, etc.

Wheat flour is one of the main ingredients of baking industry. But, the price of it is increasing daily for its multipurpose use in baking industry. Hence, replacing jackfruit seed flour with wheat flour will make a composite effect on nutritional and flavour aspects of bakery products. Again, as the jackfruit is cheap, it will ensure a low cost product for the lower incoming people. Cake is one of the palatable and popular bakery products for all ages. So, if we prepare cake with mixed flour that includes wheat flour and jackfruit seed flour, it will serve nutrition for all ages.

With this view, the purpose of this study is to evaluate the quality (physic-chemical and organoleptic) of composite cake prepared by adding different levels of JSF by replacing wheat flour.

Materials and Methods

This study was conducted at the laboratory of the Department of Food Technology and Rural Industries under the Faculty of Agricultural Engineering and Technology, Bangladesh Agricultural University, Mymensingh.

Commercial whole meal wheat flour of "teer" a brand of city group (12-13% moisture) collected from local market was used for making cake. Jackfruit seeds were collected from jackfruit which was bought from local market. The collected seeds were cleaned, peeled and dried.

Chemicals, solvents and ingredients

Chemicals and solvents used in the study were of AR grade, and water was glass distilled unless specified otherwise. Sugar, salt, soya bean oil, baking powder and egg were procured from the local market. High density polythene bags were used for packaging and storage of samples. Other minor ingredients were used from laboratory stocks.

Preparation of jackfruit seed flour: After collection of jackfruit, the seeds were separated from the arils manually. Then, the seeds were sorted and washed, and used for further processing. The process of preparing JSF with spermoderm is shown schematically in Fig. 1.

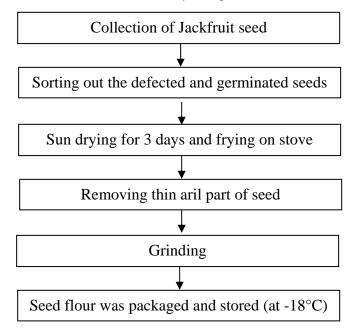


Fig. 1. Schematic diagram showing sequence of preparation of jackfruit seed flour

Preparation of cake: cakes were prepared by replacing wheat flour with different levels of jackfruit seed flour in the basic formulation of cake (Table 1) as per the methods of Rajchel *et al.* (1975). The wheat flour, jackfruit seed flour and other ingredients for each cake were weighed accurately, and the sugar and shortening were mixed in a mixing machine for 20 minutes to produce a cream. In later stages, oil, egg and other ingredients and, finally, the flour were mixed using a mixer at low speed (145 rpm) for 10 minutes to ensure even distribution of the components. The bowl was scrapped and batter was mixed for an additional two minutes at medium speed (250 rpm). After the bowl was scrapped, the batter was mixed for an additional two minutes at medium speed. Portion of batter, weighing 150 g, was scaled into pregreased cake pan. All cakes were baked in convection oven for 40 minutes at 170°C.

220

Khan et al.

	Quantity (g)				
Ingredients	*S ₁	S ₂	S ₃	S ₄	
Powdered sugar	70	70	70	70	
Soybean oil	40	40	40	40	
Baking powder	3.5	3.5	3.5	3.5	
Egg	50	50	50	50	
Wheat flour	100	90	80	70	
Jackfruit seed flour	0	10	20	30	

Table 1. Formulation of composite cake

 s S₁= Control cake (with only wheat flour), S₂= 10% JSF containing cake, S₃=20%, JSF containing cake, S₄= 30% JSF containing cake

Chemical Analysis

The jackfruit seed flour and cake prepared by incorporation of jackfruit seed flour were analyzed for moisture, ash, protein, fat, crude fibre and carbohydrate contents. The moisture and fibre contents were determined as per the methods described by AOAC (2012)and ash, protein and fat were determined following the methods described by Ranganna (2005). The carbohydrate content was determined by difference, that is, by subtracting the measured moisture, ash, protein and fat content from 100 (Pearson, 1976).

Sensory evaluation of cake

The symmetry and the characteristics of crust and crumb of the cakes supplemented with jackfruit seed flour were evaluated and recorded. Cakes were evaluated organoleptically for colour, flavour, texture and overall acceptability. A 1-9 point hedonic rating test was also performed to assess the degree of acceptability of cakes containing jackfruit seed flour. A set of 20 panelists was selected from teacher, students and employee of the Department of Food Technology and Rural Industries, Bangladesh Agricultural University and briefed on procedure before evaluation. One slice from each lot of cake was presented to 20 panelists as randomly coded samples. The taste panelists were asked to rate the sample for colour, flavour, texture and overall acceptability on a 1-9 point scale, where 1 = dislike extremely; 2 = dislike very much; 3= dislike moderately; 4= dislike slightly; 5 = neither like nor dislike; 6 = like slightly; 7= like moderately; 8 = like very much; 9 = like extremely.

Statistical analysis

The results were evaluated by Analysis of variance and Duncan's New Multiple Range Test procedures using statistical software Statistical Analysis System (SAS, 1985).

Results and Discussion

Composition of wheat flour and JSF

The analysis of wheat flour and JSF gave the proximate composition and the results obtained are presented in Table 2. The wheat flower contained 12.86% moisture, 10.76% protein and 72.46% total carbohydrate content, respectively. The composition of wheat flour under study was near about Mollik (2006), who reported the nutrient content of wheat flour as follows: moisture 13.63%, ash 1.15%, protein 11.44%, fat 0.88%, and total carbohydrate 72.9%. The moisture, protein and total carbohydrate content of JSF were 6.29%, 13.23% and 73.42%, respectively. These results were similar with the results obtained by Ocloo *et al.* (2010) who found 6.09% moisture, 79.34% carbohydrate, 13.50% protein, 1.27% fat, 3.19% crude fiber and 2.70% ash in jackfruit seed powder. The differences observed in these compositions may be due to varietal differences, agro-ecological condition, fertilizer use, methods of analysis etc.

Evaluation of quality characteristics of composite cake

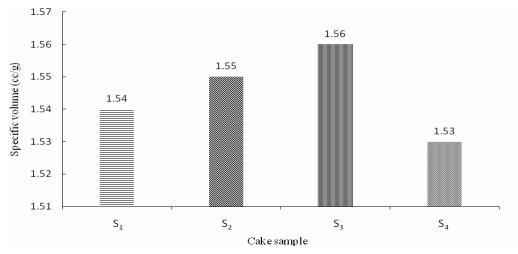
Components	Wheat flour (%)	Jackfruit seed flour (%)
Moisture	12.86	6.29
Ash	1.20	2.72
Protein	10.76	13.23
Fat	1.32	1.25
Crude fibre	1.4	3.09
Total carbohydrate (by difference)	72.46	73.42

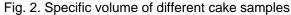
Table 2. Composition of wheat flour and jackfruit seed flour (JSF)

Physical properties of cake

Specific volume

The volume of a cake is the most important physical quality parameter used for the evaluation of a cake. It is a quantitative measurement and correlates well with dough handling properties, crumb, texture, freshness and technological versatility (Pomeranz, 1980). As illustrated in Fig. 2, 20% jackfruit seed flour in cake formulations gave higher cake volume than those of 10% and 30% of jackfruit seed flour incorporation. This may occur due to absorbing air, oil and fibre components, which lead to enhancement of cake volume.





Crust and crumb characteristics

Incorporation of jackfruit seed flour has shown some significant impacts on crust and crumb characteristics. The results are given in Table 3. The crust and crumb characteristic of a cake depend on the physical and chemical reactions during baking process. The heating mood and airflow also have impact on physical characteristics. Incorporation of jackfruit seed flour makes the composition of cake different compared to plain control cake and thus put a noticeable change to its physical properties.

Table 3. Crust and crumb	o characteristics of cake
--------------------------	---------------------------

Crust characteristics		Crumb characteristics					
Sample Color				Texture		Odor	Air cell
	Consistency	Color	Lumps and	Surface			
			hardness				
[*] S₁	Light brown	Tender	Yellow	Slightly free	Smooth, silky	Appetizing	Less airy
S ₂	Brownish	Medium tender	Light yellow	Slightly free	Smooth	Appetizing	Close
S ₃	Deep brown	Medium tough	White yellow	Free	Light smooth	Slightly fresh	Close
S ₄	Deep brown	Medium tough	White yellow	Present	Rough	Sweet	Close

 S_1 =Control cake (with only wheat flour), S_2 =10% JSF containing cake, S_3 =20%, JSF containing cake, S_4 =30% JSF containing cake

222

Khan et al.

Chemical composition of cake

The change of moisture content of cakes is illustrated in Fig. 3. The moisture decreased from sample S_1 to S_4 due to the lower moisture content of jackfruit seed flour. The protein contents of the cake, containing jackfruit seed flour, are presented in Fig 4. It is observed that protein content in jackfruit seed flour cake samples increased (from S_2 to S_4) with increased substitution level of jackfruit seed flour in dough. This is due to presence of higher protein content in Jackfruit seed flour.

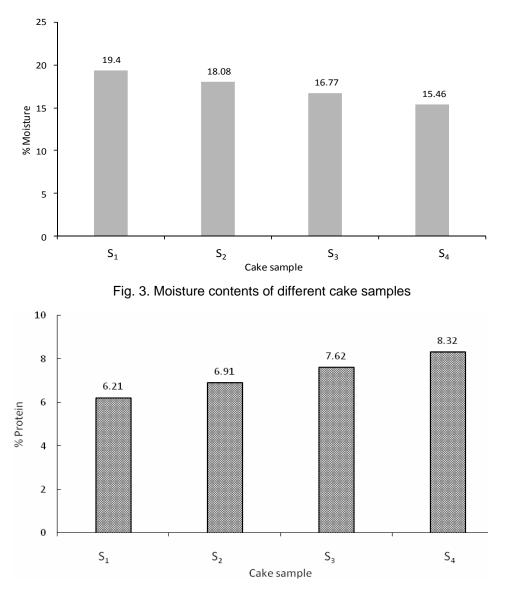


Fig. 4. Protein contents of different cake samples

As shown in Fig. 5, the fat contents of cake samples decreased with increasing the percentage of jackfruit seed flour in batter. Amin (2009) used jackfruit seed flour in cake samples and observed in cakes substituted with jackfruit seed flour, that fat content decreased compared to control cake.

The ash content of different cake samples increased with increased jackfruit seed flour substitution levels (Fig. 6). This might be due to the fact that jackfruit seed flour contains higher amount of ash than wheat flour.

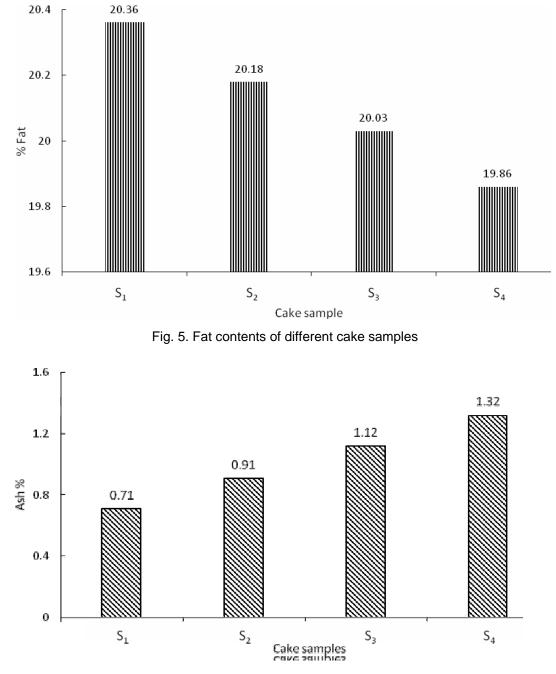


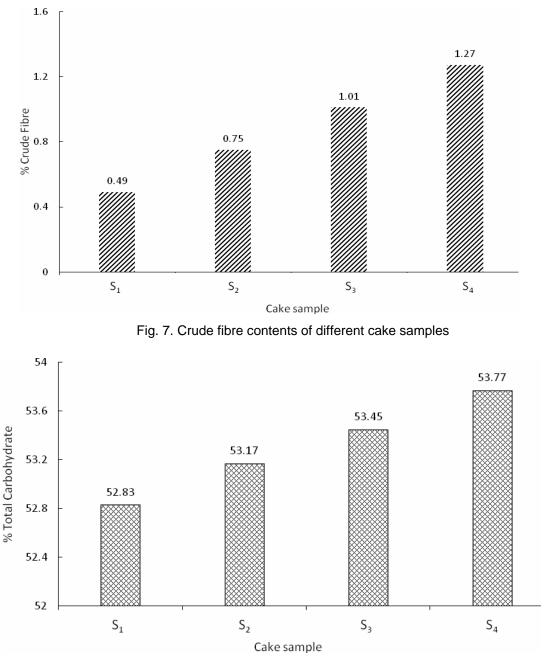
Fig. 6. Ash contents of different cake samples

Fig. 7 illustrates that crude fiber contents of the cakes, containing jackfruit seed flour were significantly higher than that of the control cake. The highest fiber content (1.27%) was obtained in the cake S_4 and the lowest fiber content was obtained in cake S_1 (0.49%). The fiber content (1.27%) of the cake S_4 was much higher than those reported by Leung *et al.* (1972) who found 0.2% fiber in plain cake.

The variations in the carbohydrate content among cake samples under study (Fig. 8) might have resulted from the difference in the level of protein, fat, ash and moisture content.

224







Sensory evaluation

The statistically analyzed results of sensory evolution is given in Table 4. The results revealed the acceptance of incorporation of jackfruit seed flour. The finding indicates that the colour of cake sample S_2 was more acceptable than other samples. Fig. 9 gives more clear comparison of the cakes. In terms of flavour, sample S_1 and S_2 were equally acceptable. As the jackfruit seed incorporation got higher, it gave a lower acceptance. The texture of the samples was not equally acceptable. The sensory panelists gave more preference on sample S_1 and S_2 than the other two. The DMRT test for overall acceptability revealed that cake sample S_2 secured the highest score and equally acceptable with S_1 whereas while cake sample S_4 (30% jackfruit seed flour) obtained the lowest among the cakes.

Cake type	Color	Flavour	Texture	Overall acceptability
[*] S₁	8.00 ^a	7.75 ^a	7.80 ^a	7.85 ^a
S ₂	8.05 ^a	7.90 ^a	7.95 ^a	8.00 ^a
S₃	7.30 ^b	7.55 ^a	7.00 ^b	6.95 ^b
S ₄	6.35 [°]	6.55 ^b	6.20 ^c	6.15 [°]
CV (%)	8.77	11.81	9.71	8.64
LSD	0.412	0.556	0.445	0.396

Table 4. Mean sensory scores of control cake and the cakes containing jackfruit seed flour

 s S₁= Control cake (with only wheat flour), S₂= 10% JSF containing cake, S₃=20%, JSF containing cake, S₄= 30% JSF containing cake

Means with different superscripts within a column are significantly different and the same superscripts do not significantly different at p<0.05

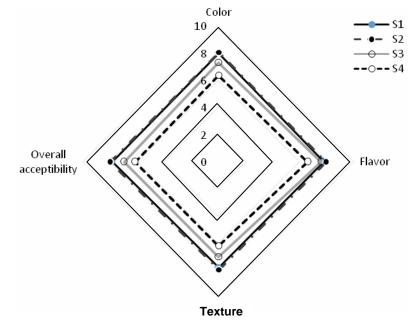


Fig. 9. Spider web plot on sensory attribute profiling of cake incorporation with jackfruit seed flour

Conclusion

As the knowledge of health, nutrition and diet is diffusing among the general people, the demand of nutritionally enrich food products are increasing at a very high rate. It is more convenient to modify the existing products with locally available raw materials to add some additional attributes without changing sensory parameters. This work recommends JSF as a potential substitute for nutritionally enrich baked products. Further studies may include detailed analysis of nutritional constituents and functional properties of jackfruit seed flour cake.

References

Amin, M.F.S. 2009. Optimization of jackfruit seed (*Artocarpus heterophyllus* LAM.) flour and polydextrose content in the formulation of reduced calori chocolate cake. MS Thesis. Department of food technology, Universiti Sains Malaysia.

AOAC. 2012. Official Methods of Analysis., Association of Official Analytical Chemists. 19th Ed., Washington D. C.

Burkil, H.M. 1997. The Useful Plants of West Tropical Africa. Vol.4. 2nd Ed., Royal Botanic Gardens, Kew. pp. 160-161.

Dikeman, C.L., Murphy, M.R. and Fahey, G.C. 2006. Dietary fibers affect viscosity of solutions and simulated human gastric and small intestinal digesta. J. Nutr. 136: 913–919.

Khan et al.

- Kamaljit, K., Baljeet, S. and Amarjeet, K. 2010. Preparation of bakery products by incorporating pea flour as a functional ingredient. Am. J. Food Technol. 5:130–135.
- Kunzek, H., Muller, S., Vetter, S. and Godeck, R. 2002. The significance of physico-chemical properties of plant cell wall materials for the development of innovative food products. Eur. Food Res. Technol. 214: 361–376.
- Leung, W.T.W, Ritva, R.B., and Fiora, B.S. 1972. Food composition table for use in East Asia. Food and Agriculture Organization of the United Nations, Food Policy and Nutrition Division.
- Mollik, M. 2006. Processing and preservation of chapattis from wholemeal flour. MS Thesis, Department of Food Technology and Rural Industries, Bangladesh Agricultural University, Mymensingh.
- Ocloo, F.C.K., Bansa, D., Boatin, R., Adom, T. and Agbemavor, W.S. 2010. Physico-chemical, functional and pasting characteristics of flour produced from jackfruits (*Artocarpus heterophyllus*) seeds. Agriculture and Biology J. of North America, 1(5): 903-908.
- Pearson, D. 1976. The Dictionary of Nutrition and Food Technology. 5th Ed., Butterwarthpublication, London.
- Pomeranz, Y. 1980. What? How Much? What function? In: bread making. Cereal Food World, 25:656-662.
- Rahman, M.A., Nahar, N., Mian, A.J. and Moshiuzzaman, M. 1999. Variation of carbohydrate composition of two forms of fruit from jack tree (*Artocarpus heterophyllus* Linn.) with maturity and climatic conditions. Food Chem. 65: 91-97.
- Rajchel, C.L., Zabik, M.E., Everson, E. 1975. Wheat bran and middlings: A source of dietary fiber in banana, chocolate and spices cakes. Bakers Digest. 49:27-30.
- Ranganna, S. 2005. Hand Book of Analysis of Quality Control for Fruit and Vegetable Products. 2nd Ed., Tata McGraw Hill Publication Co. Ltd., New Delhi. pp. 1-30.
- SAS. 1985. SAS users guide: Statistics, Version 5th edition. SAS Institute Inc., Cary, NC.
- Singh, G., Sehgal, S. and Kawatra, A. 2006. Sensory and nutritional evaluation of cake developed from balanced and malted pearl millet. J. Food. Sci. Technol., 43(5):505–508.
- Singh, N., Jha, A., Chaudhary, A. and Upadhyay, A. 2014. Enhancement of the functionality of bread by incorporation of Shatavari (*Asparagus racemosus*). J. Food Sci. Technol., 51(9):2038-2045.
- Upadhyay, A., Sharma H.K. and Sarkar B.C. 2008. Characterization and dehydration kinetics ofcarrot pomace. AgricEng Int., 10: 1-9.
- Vassallo, M., Saba, A., Arvola, A., Dean, M., Messina, F., Winkelmann, M., Claupein, E., Lahteenmaki, L. and Shepherd, R. 2009. Willingness to use functional breads: applying the health belief model across four European countries. Appetite, 52: 452–460.