https://doi.org/10.5455/JBAU.129791



ISSN 1810-3030 (Print) 2408-8684 (Online)

Journal of Bangladesh Agricultural University





# Performance of *Boro* rice cv. BRRI dhan28 as influenced by different plant establishment methods and weeding regimes

#### Md Sojib Kabiraj<sup>1</sup>, Md Mamunur Rashid<sup>2</sup>, Md Parvez Anwar<sup>1</sup>, Md Delwar Hossain<sup>1⊠</sup>

<sup>1</sup>Department of Agronomy, Bangladesh Agricultural University, Mymensingh 2202, Bangladesh <sup>2</sup>Department of Genetics and Plant Breeding, Bangladesh Agricultural University, Mymensingh 2202, Bangladesh

#### ARTICLE INFO ABSTRACT

Article history Received: 29 Aug 2020 Accepted: 01 Nov 2020 Published: 30 Dec 2020 Keywords Boro rice, Plant establishment method, Weeding regime, Herbicide, Yield, BRRI dhan28 Correspondence Md. Delwar Hossain ⊠: delwaragron@bau.edu.bd At present time food safety is a precedence issues in Bangladesh and it is essential to increase the production level of rice to address this mission. The study was undertaken to evaluate the yield performance of boro rice cv. BRRI dhan28 under different plant establishment methods and weeding regimes. The experiment was conducted at the Agronomy Field Laboratory, Bangladesh Agricultural University, Mymensingh during December 2017 to June 2018. It was a two factor experiment that comprehended three plant establishment methods viz. sprouted seeds in line, sprouted seeds in broadcasting and transplanting of seedlings in line; five weeding regimes viz. no weeding, one hand weeding at 20 day after planting (DAP), two hand weeding at 20 and 40 DAP, three hand weeding at 20, 40 and 60 DAP, and application of herbicide (Sathi 10WP @ 185 g ha<sup>-1</sup>). The experiment was set up following randomized complete block design with three replications. Yield contributing characters and yield of Boro rice were exerted significantly by plant establishment methods and the highest results were recorded in transplanting of seedlings in line method in which the number of total tiller hill-1 (6.39), number of effective tiller hill<sup>-1</sup> (5.93), grains panicle<sup>-1</sup> (99.28), 1000 grain weight (24.16 g) and grain yield (4.19 t ha<sup>-1</sup>). And the lowest results were found in sprouted seeds in broadcasting method. Considering weeding regimes, the highest number of total tillers hill<sup>-1</sup> (6.03), effective tillers hill<sup>-1</sup> (5.28), grains panicle<sup>-1</sup> (101.4), grain yield (4.12 t ha<sup>-1</sup>) and straw yield (5.74 t ha<sup>-1</sup>) were recorded with application of herbicide method. Contrariwise, no weeding showed the lowest values. In interaction effect, maximum grain yield (4.48 t ha<sup>-1</sup>) was obtained in transplanting of seedlings in line method with application of herbicide and Sprouted seeds in broadcasting method with no weeding was performed the lowest grain yield (2.86 t ha-1). From the overall results, the growers can be recommended to cultivate boro rice cv. BRRI dhan28 in transplanting of seedlings in line method with application of herbicide at different Agro-ecological zones of Bangladesh.

Copyright ©2020 by authors and BAURES. This work is licensed under the Creative Commons Attribution International License (CC By 4.0).

#### Introduction

Rice (*Oryza sativa* L.) is the most important semi-aquatic annual grass plants under Gramineae family. About 135 million people of Bangladesh consume rice as their staple food. Bangladesh as an agro-based developing country is striving hard for its rapid development of economy. The economic development of this country is based on agriculture. The contribution of this sector in GDP is 14.32% (BBS, 2017). This sector plays significant impact on poverty alleviation, human resource development and food security. In Bangladesh, rice is main food crop and about 84.67% of cropped area is used for rice production with annual production of 34.42 million tons (BBS, 2017). However, the area and production of *Boro* rice in the country were 4.14 million hectares and 15.89 million tons 2016-2017 (BBS, 2017). For the last few years, the production in agricultural sector was startling and the most momentous role was played by rice. So, it is necessary to accept further steps to increase the production level of rice.

Direct seeded rice is the only viable option to reduce the unproductive water flows. It refers to the process of establishing a rice crop from seeds sown in the field rather than by transplanting seedlings from the nursery. It has been recognized as the principal method of rice establishment since 1950's in developing countries (Pandey and Velasco, 2005). Transplanting of rice seedling is the most common and elaborative plant establishment technique in irrigated situation across Bangladesh. It requires less seed and enables the crop to be planted right time in the field as nurseries raised in

**Cite This Article** 

Kabiraj, M.S., Rashid, M.M., Anwar, M.P., Hossain, M.D. 2020. Performance of *Boro* rice cv. BRRI dhan28 as influenced by different plant establishment methods and weeding regimes. *Journal of Bangladesh Agricultural University*, 18(4): 934–940. https://doi.org/10.5455/JBAU.129791 advanced. The seedlings are shown at the time of transplanting are able to compete with weeds that propagated. That's why weed infestation is generally much lower in transplanted rice compare to directseeded rice which increase crop yield. Mechanical power or manual labor is used to transplant rice seedling in the main field. It is troublesome and cost intensive practice because considerable amount of labor that is required to transplant (Islam et al., 2016). However, compare to direct-seeded rice the growth duration of transplanted rice is somewhat longer because of the stress procured by transplantation. In Boro season, a large amount of seedlings are damaged due to dense fog and cold weather and the availability of seedlings become shortage. Wet seeding also helps to harvest earlier by 8-10 days than transplanted rice. It can eliminate the operations such as nursery bed preparation, care of seedling, pulling, transporting and transplanting to the main filed (Chandrapala, 2009; Sreelatha, 2011). However, in direct-seeded rice crop weed infestation becomes higher which reduce yield. So, to get maximum yield by avoiding weed infestation appropriate plant establishment method should be selected.

In rice cultivation weed creates serious yield reduction problems. Weed infestation is an innate phenomenon in rice field. Improperly controlled weeds compete for soil nutrition with more rapidly in growth and cause reduction of yield and grain quality. A large number of troublesome weed species are grown in rice field as the climatic condition of Bangladesh is favorable for weeds. Weed acts as a barrier for rice plants that compete for nutrients, space, water, air and light (Miah et al., 1990). Mamun (1990) reported that weed growth reduced the grain yield by 68-100% for direct seeded aus rice, 22.36% for modern boro rice and 16-48% for transplanted aman rice. In rice production weeds are major biotic constraints (Yeasmin and Ye 2008) and weed management is a serious challenge for farmers and researcher as well (Anwer et al., 2011). Weed management requires a large number of labors which increase the production cost. Choosing the suitable weeding regime depends on weed flora, weed dynamics, weed intensity, time of weeding and soil moisture. The cost of production of rice can be reduced by adopting of alternative methods of weed control which includes mechanical, biological and chemical weed control in combination with manual weeding. Herbicides and mechanical weeding are the alternative to hand weeding. However, herbicides are getting popularity at present time because it saves labor and regarded as cost effective. In controlling weeds numerous pre-emergence herbicides are used together with hand weeding (Ahmed et al., 2003). So, the selection of the effective weeding regime plays an important role to get higher yield by reducing the weed infestation.

Choosing a suitable plant establishment method and weed management practice is an imperative for rice production in a sustainable way. Hence, the present study was undertaken to find out the yield performance of *Boro* rice cv. BRRI dhan28 under different plant establishment methods and weeding regimes.

## **Materials and Methods**

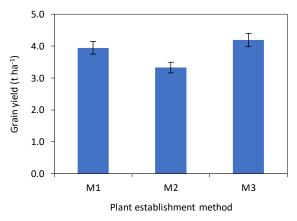
The experiment was carried out at the Agronomy Field Bangladesh Agricultural Laboratory, University, Mymensingh during the period in December 2017 to June 2018. The experiment consisted three plant establishment method viz Sprouted seeds in line, Sprouted seeds in broadcast, Transplanting of seedlings in line and five weeding regimes viz. no weeding, one hand weeding at 20 DAP, two hand weeding at 20 and 40 DAP, three hand weeding at 20, 40 and 60 DAP, and application of herbicide Pyrazosulfuron Ethyl. The experiment was laid out in randomized complete block design (RCBD) with three replications. Thus total numbers of unit plot was 45. The space between blocks and between unit plots was 1.0 m and 0.75 m. The size of the unit plot was 10m<sup>2</sup> (4.0 x 2.5 m). Seeds of BRRI dhan28 were collected in the Agronomy Field Laboratory, Bangladesh Agricultural University, Mymensingh. Seeds were soaked in water for 48 hours and kept for sprouting, then sprouted seeds were sown in 30 plots for direct seeding, 15 plots of them were placed with sprouted seeds in line continuously and 15 plots of them were sprouted seeds in broadcast. Sprouted seeds were sown in 25 cm individual lines contineously and for the broadcast, sprouted seeds were randomly broadcasted on 12 December 2017. On the other hand for transplanting of seedling in line method sprouted seeds were broadcasted on prepared nursery bed in same time/date i.e. on 12 December 2017. Fourty five days old seedlings were then transplanted on 27 January 2018 with 25 cm × 15 cm spacing at two seedlings per hill<sup>-1</sup>. Weeding was done as per experimental treatments. In case of no weeding treatment, weeds were allowed to grow in the plots in sowing to harvesting of the crop. Others intercultural operations were done for ensuring and maintaining the normal growth of the crop. Harvesting was done when 90% of grains turned yellow. The plants in one square meter area in the centre of the plot were harvested at ground level. The direct seeded mature plots were harvested on 25 May, 2018. And the transplanted plots were harvest on 5 June, 2018. The crop was then separately threshed, grain and straws were sun dried thoroughly and weights were recorded. Prior to the harvest, five hills were randomly selected in each unit plot to collect data on yield components. While it was completed to collect the data then the grains and straws in five sampling hill were added to the total grain and

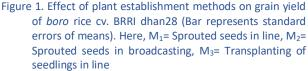
straw yield. All the recorded data were compiled and tabulated with the help of computer package, MSTAT-C. The mean differences of the treatments were analyzed by the Duncan's Multiple Range Test (Gomez and Gomez, 1984).

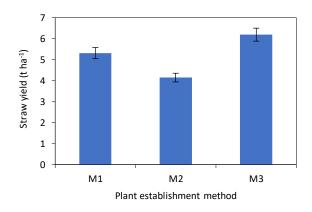
#### **Results and Discussion**

#### Effect of plant establishment method

Plant establishment methods affected significantly to yield contributing characters and yield of Boro rice cv. BRRI dhan28 (Table 1). Tallest plant (85.26 cm) was obtained in transplanting of seedling in line method and shortest plant (76.62 cm) was recorded in sprouted seeds in broadcasting method. Maximum spacing and more availability of nutrients ensure highest growth in transplanted rice crop. Chandrapala (2009) and Mahapatra et al. (1985) found the similar results. They reported that maximum spacing and more availability of nutrients ensure highest growth in transplanted rice crop. The optimum spacing ensures the plant lower competition and can absorb more nutrients for growth. The highest number of total tiller hill<sup>-1</sup> (6.39) was obtained in transplanting of seedlings in line method and the lowest tiller hill<sup>-1</sup> (4.58) was found in sprouted seeds in broadcasting method. Direct seeded rice faced more stress to get soil moisture than that of transplanted rice (Biswas and Salokhe 2005). The highest number of effective tillers hill<sup>-1</sup> (5.93) was found in transplanting of seedlings in line method and lowest number of effective tillers hill<sup>-1</sup> (3.74) was found with sprouted seeds in broadcasting method. It may be the fact that transplanting method provides enough nutrients, lights and air which helped in producing maximum effective tillers hill<sup>-1</sup>. Mridha et al. (1991) reported the similar findings. Panicle length, grains panicle<sup>-1</sup> and sterile grains panicle<sup>-1</sup> not affected significantly. Numerically the long panicle (21.62 cm) was obtained in transplanting of seedlings in line method and short panicle (21.20 cm) was obtained in sprouted seeds in broadcasting method. Goel and Verma (2000) found longest panicle length in the transplanted puddle rice than direct seeded rice. Transplanting of seedling in line method showed highest number of grains panicle<sup>-1</sup> (99.28) and lowest grains panicle<sup>-1</sup> (96.97) was in sprouted seeds in broadcasting method. Reddy and Ghosh (1987) were reported the same observations who stated that transplanting method produced highest number of grains panicle<sup>-1</sup>. The highest weight of 1000 grain (24.16 g) was observed in transplanting of seedlings in line method and the lowest weight of 1000-grain (23.23 g) was observed in sprouted seeds in broadcast method. Xiang et al. (1999) found higher 1000-grains weight in transplanting seedlings than broadcasting of sprouted seeds. It was found that the highest grain yield (4.19 t ha<sup>-1</sup>) and straw yield (6.19 t ha<sup>-1</sup>) were obtained in transplanting of seedling in line method and the lowest grain yield (3.33 t ha<sup>-1</sup>) and straw yield (4.15 t ha<sup>-1</sup>) were obtained in sprouted seeds in broadcasting method (Figure 1 & 2). In early stage, direct seeded rice suffered from inadequate moisture that's why it produce lower grain and straw. Transplanted rice provide higher yield because it gets benefits of puddling condition and the rhizosphere environment provide higher nutrient uptake which resulted greater source of accumulation and translocation of photosynthesis. Roy et al. (1990) and Chowdhury et al. (1993) reported same observations and stated that yield depends on some contributing characters. Highest harvest index (44.51 %) was produced by sprouted seeds in broadcasting method and lowest harvest index (40.36%) was found in transplanting of seedlings in line method. Sarkar et al. (2003) reported highest harvest index in direct seeded crops than the nursery seedlings.









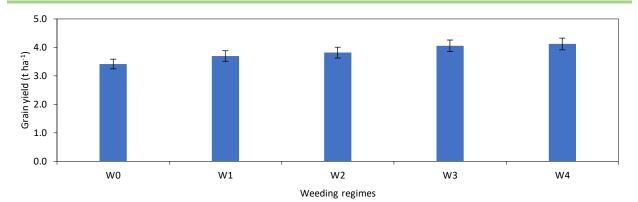
## Effect of weeding

Yield components and yield of Boro rice cv. BRRI dhan28 were significantly affected by weeding regimes (Table 2). The tall plant (81.77 cm) was obtained in application of herbicide and the short plant height (79.33 cm) was obtained in no weeding. The highest number of total tillers hill<sup>-1</sup> (6.03) was obtained in application of herbicide which was at par with three hand weeding and no weeding showed the lowest number of total tillers hill<sup>-1</sup> (4.38). Competition between rice plants and weeds for nutrients and water was lowest in case of application of herbicide compared to no weeding. It may be the fact that favored rice plants to produce more tillers reported by Walia et al. (2009). The highest number of effective tillers hill<sup>-1</sup> (5.28) was obtained in application of herbicide and the lowest number of effective tillers hill<sup>-1</sup> (3.83) was recorded in no weeding. Lowest competition between rice plants and weeds in case of herbicide application might have resulted in highest number of effective tillers hill<sup>-1</sup>. Smith (1981) was supported this results. The short panicle (21.14 cm) was obtained in no weeding. Weeds always compete with plants and make difficulties to uptake nutrients. Without proper growth photosynthesis hampered so that tillering process hampered. These results are in conformity with the findings of Sharma et al., (1994). The highest number of grains panicle<sup>-1</sup> (101.4) was recorded in application of herbicide treated plots which were similar with all weeding regime plots except no weeding plots which produced lowest number of grains panicle<sup>-1</sup> (90.84). Less competition among rice plants and weeds might have encouraged the distribution of assimilates towards grains resulting in highest number of grains panicle<sup>-1</sup>. This observation was similar to Mukhupadhyay and Ghosh (1981). The highest weight of 1000-grain (23.69 g) was obtained in application of herbicide and the lowest weight of 1000-grain (23.51g) was obtained in no weeding. The results are in conformity with the findings of Rekha et al. (2002) and Shan et al. (2012). The highest grain yield (4.12 t ha<sup>-1</sup>) and straw yield (5.76 t ha<sup>-1</sup>) were found in application of herbicide method. On the contrary, the lowest grain yield (3.42 t ha<sup>-1</sup>) and straw yield (4.51 t ha<sup>-1</sup>) were obtained in no weeding (Figure 3 & 4). Grain yield increases due to the contribution of number of effective tillers, number of spikelet's panicle<sup>-</sup> <sup>1</sup> and individual grain weight. And Straw yield decreased with the increase in weed infestation. Bhat et al. (2011) reported similar results. The highest harvest index (43.12%) was obtained in no weeding and the lowest harvest index (42.06%) was found in application of herbicide.

# Interaction effect between plant establishment method and weeding regimes

The interaction effect of plant establishment method and weeding exposed significant influence on yield components and yield of Boro rice cv. BRRI dhan28 (Table 3). Transplanting of seedling in line method with application of herbicide (M3W4) produced the tallest plant (87.20 cm) which was statistically similar with transplanted of seedling in line sowing with all weeding regime and the shortest plant (72.33cm) was obtained in sprouted seeds in broadcasting method with no weeding (M2W0). Lowest crop- weed competition ensures favorable environment for crop growth. These results are in accordance with the findings of Ahmed et al. (2012). Total tillers hill<sup>-1</sup> (7.70) was the highest in transplanting of seedling in line method with application of herbicide (M3W4) among all the treatment combination. Elsewhere the lowest number of total tillers hill<sup>-1</sup> (3.70) was found in sprouted seeds in broadcasting method with no weeding (M2W0). Similar observation was reported by Subramanian et al. (2006). Similar trend was observed in effective tillers hill<sup>-1</sup>. The highest number of effective tillers hill<sup>-1</sup> (7.70) was observed in transplanting of seedling in line method with application of herbicide. Besides the lowest number of effective tillers hill<sup>-1</sup> (3.27) was found in sprouted seeds in broadcasting method with no weeding. Hugar et al. (2009) and Sinha and Talati (2006) also opined similarly. The panicle length, grains panicle<sup>-1</sup> and sterile grains panicle<sup>-1</sup> dint differed significantly. The panicle length (22.31cm) was higher in transplanting of seedlings in line method with application of herbicide (M3W4) and lower panicle length (20.74 cm) was obtained in sprouted seeds in line method with no weeding (M1W0). Paul (1999) found the long panicle in transplanted of seedlings with weed management practice compared to the clonally propagated tillers. It was observed that numerically the highest number of grains panicle<sup>-1</sup> (105.5) was found in transplanting of seedlings in line method with application of herbicide (M3W4) and sprouted of seeds in line method with no weeding (M1W0) showed the lowest number of grains panicle<sup>-1</sup> (94.15). Dwivedi et al. (1996) found highest total grains panicle<sup>-1</sup> in transplanting of seedling in weed controlled condition. Xiang et al. (1999) also found the similar result. The highest weight of 1000-grain was observed (24.54 g) in transplanting of seedlings in line method with application of herbicide and the lowest 1000-grain weight (22.66g) was obtained in sprouted of seeds in broadcasting method with no weeding.

Plant Establishment Methods and Weeding Regimes in Boro Rice



Rahman (1992) found highest 1000-grains weight in the combination of transplanted of seedling and controlled weed practice. The highest grain yield (4.48 t ha<sup>-1</sup>) and straw yield (6.84t ha<sup>-1</sup>) were observed in transplanting of seedlings in line method with application of herbicide and the lowest grain yield (2.86 t ha<sup>-1</sup>) was in sprouted seeds in line method with no weeding. Ang *et al.* (2002) reported that the grain yield of the line transplanted of

seedling in rice with weeding increased compared to others conventional methods. Chandrapala (2009) also reported similar results. The highest harvest index (47.20 %) was obtained in sprouted of seeds in line with application of herbicide (M1W4) and the lowest harvest index (39.81%) was obtained in transplanting of seedlings in line method with three hand weeding. Sreenivas (1992) also reported similar observations.

Table 1. Effect of plant establishment method on yield contributing characters and yield of boro rice (cv. BRRI dhan28)

Plant	Plant height	Number of	Number of	Panicle	Number of	1000 grain	Biological	Harvest
establishment	(cm)	total tiller	effective tiller	length (cm)	grains	weight (g)	yield	index
method		hill <sup>-1</sup>	hill <sup>-1</sup>		panicle <sup>-1</sup>		(t ha <sup>-1</sup> )	(%)
M1	80.08b	5.20b	4.48b	21.20	98.03	23.51b	9.26b	42.65b
M <sub>2</sub>	76.62c	4.58c	3.74c	21.58	96.97	23.23c	7.48c	44.51a
M <sub>3</sub>	85.26a	6.39a	5.93a	21.62	99.28	24.16a	10.38a	40.36c
Sig. level	**	**	**	NS	NS	**	**	**
CV (%)	3.01	7.41	7.18	2.36	4.97	1.47	3.14	2.55

In a column, figures having dissimilar letter (s) differ significantly as per DMRT; \*\*=Significant at 1% level of probability; NS=Not significant; LSD = Least Significant Difference; DAP = Day after planting; Where, M1= sprouted seeds in line, M2= sprouted seeds in broadcasting, M3= transplanting of seedlings in line

Plant establishment method Plant height (cm) Number of total tiller hill <sup>-1</sup> Number of effective tiller hill <sup>-1</sup> Panicle length (cm) Number of grains panicle <sup>-1</sup> 1000 grain weight (g) Biological yield Harvest index   W0 79.33 4.38c 3.83c 21.14ab 90.84b 23.51 7.93d 43.12a   W1 79.96 5.27b 4.65b 21.27b 98.85a 23.63 8.68c 42.51b   W2 80.99 5.45b 4.75b 21.40b 99.64a 23.66 9.00b 42.44b   W3 81.23 5.85a 5.09a 21.39a 99.76a 23.69 9.86a 41.78c   W4 81.77 6.03a 5.28a 21.80ab 101.4a 23.69 9.86a 41.78c   Sig. level NS ** ** ** NS ** NS   CV (%) 3.01 7.41 7.18 2.36 4.97 1.47 3.14 2.55		-		-					
W1 79.96 5.27b 4.65b 21.27b 98.85a 23.63 8.68c 42.51b   W2 80.99 5.45b 4.75b 21.40b 99.64a 23.66 9.00b 42.44b   W3 81.23 5.85a 5.09a 21.39a 99.76a 23.68 9.72a 41.76c   W4 81.77 6.03a 5.28a 21.80ab 101.4a 23.69 9.86a 41.78c   Sig. level NS ** * ** NS ** NS	establishment	U U	total tiller	effective tiller		grains		yield	index
W2 80.99 5.45b 4.75b 21.40b 99.64a 23.66 9.00b 42.44b   W3 81.23 5.85a 5.09a 21.39a 99.76a 23.68 9.72a 41.76c   W4 81.77 6.03a 5.28a 21.80ab 101.4a 23.69 9.86a 41.78c   Sig. level NS ** * ** NS ** NS	W <sub>0</sub>	79.33	4.38c	3.83c	21.14ab	90.84b	23.51	7.93d	43.12a
W3 81.23 5.85a 5.09a 21.39a 99.76a 23.68 9.72a 41.76c   W4 81.77 6.03a 5.28a 21.80ab 101.4a 23.69 9.86a 41.78c   Sig. level NS ** * ** NS ** NS	W1	79.96	5.27b	4.65b	21.27b	98.85a	23.63	8.68c	42.51b
W4 81.77 6.03a 5.28a 21.80ab 101.4a 23.69 9.86a 41.78c   Sig. level NS ** * ** NS ** NS	W <sub>2</sub>	80.99	5.45b	4.75b	21.40b	99.64a	23.66	9.00b	42.44b
Sig. level NS ** * NS ** NS	W <sub>3</sub>	81.23	5.85a	5.09a	21.39a	99.76a	23.68	9.72a	41.76c
	W4	81.77	6.03a	5.28a	21.80ab	101.4a	23.69	9.86a	41.78c
CV (%) 3.01 7.41 7.18 2.36 4.97 1.47 3.14 2.55	Sig. level	NS	**	**	*	**	NS	**	NS
	CV (%)	3.01	7.41	7.18	2.36	4.97	1.47	3.14	2.55

In a column, figures having dissimilar letter (s) differ significantly as per DMRT; \*\*=Significant at 1% level of probability; NS=Not significant; LSD = Least Significant Difference; DAP = Day after planting; Where, W0= No weeding, W1= One hand weeding at 20 DAP, W2= Two hand weeding at 20 and 40 DAP, W3= Three hand weeding at 20, 40 and 60 DAP, W4= Application of herbicide (Sathi 10WP @ 185 g ha<sup>-1</sup>)

Table 3. Interaction effect of plant establishment method and weeding regimes on yield contributing characters and yield of *Boro* rice (cv. BRRI dhan28)

Plant	Plant height	Number of	Number of	Panicle	Number of	1000 grain	Biological	Harvest
establishment	(cm)	total tiller	effective tiller	length (cm)	grains	weight (g)	yield	index
method		hill <sup>-1</sup>	hill <sup>-1</sup>		panicle <sup>-1</sup>		(t ha <sup>-1</sup> )	(%)
$M_1W_0$	73.0f	4.30fg	3.34g	20.74	94.15	23.40cde	2.86d	4.08hi
$M_1W_1$	81.00cd	4.43ef	3.50fg	21.04	97.35	23.40cde	2.95d	3.97i
$M_1W_2$	81.80bcd	4.67def	3.80fg	21.31	97.23	23.44cde	3.32c	4.06hi
$M_1W_3$	82.00bcd	4.73def	4.08ef	21.24	97.02	23.58bcd	3.54c	4.34gh
$M_1W_4$	83.27abc	4.80def	4.00ef	21.65	99.11	23.73cde	3.98b	4.46g
$M_2W_0$	72.33f	3.70g	3.27g	21.44	89.63	22.66f	3.37c	3.90i
M <sub>2</sub> W1	74.96ef	4.89cdef	4.43de	21.47	97.67	22.92ef	3.98b	4.93f
$M_2W_2$	78.08de	5.27cd	4.57de	21.48	99.72	23.32de	4.07b	5.48e
$M_2W_3$	78.47de	5.60c	4.77d	21.62	101.6	23.60bcd	4.10b	5.81d
$M_2W_4$	78.60de	6.53b	5.40c	21.86	101.6	23.63bcd	4.19ab	6.26bc
M <sub>3</sub> W <sub>0</sub>	83.61abc	5.14cde	4.71d	21.02	88.74	23.98abcd	4.02b	5.46e
$M_3W_1$	84.74abc	6.29b	5.83bc	21.13	97.75	24.00abc	4.05b	5.98cd
$M_3W_2$	85.07abc	6.33b	5.88bc	21.20	100.5	24.05abc	4.15ab	6.17c
M <sub>3</sub> W <sub>3</sub>	85.71ab	6.47b	6.20b	21.44	103.9	24.20ab	4.30ab	6.50b
M <sub>3</sub> W <sub>4</sub>	87.20a	7.70a	7.70a	22.31	105.5	24.54a	4.48a	6.84a
Sig. level	**	**	**	NS	NS	**	**	**
CV (%)	3.01	7.41	7.18	2.36	4.97	1.47	4.49	3.32

In a column, figures having dissimilar letter (s) differ significantly as per DMRT; \*\*=Significant at 1% level of probability; NS=Not significant; LSD = Least Significant Difference; DAP = Day after planting; Where, M1= sprouted seeds in line, M2= sprouted seeds in broadcasting, M3= transplanting of seedlings in line, W0= No weeding, W1= One hand weeding at 20 DAP,W2= Two hand weeding at 20 and 40 DAP, W3= Three hand weeding at 20, 40 and 60 DAP, W4= Application of herbicide (Sathi 10WP @ 185 g ha<sup>-1</sup>)

#### Conclusions

Results of the experiment concluded that the best performance was showed in transplanting of seedlings in line method with application of herbicide among the others for cultivation of *Boro* rice cv. BRRI dhan28. It was recorded the highest grain yield. Therefore, to get higher yield from BRRI dhn28, transplanting of seedling of seedlings in line method with application of herbicide may be recommended.

#### **Conflict of Interests**

The authors declare that there is no conflict of interests regarding the publication of this paper.

#### References

- Ahmed, S., Mamun, A.A., Islam, M.N., Hossain, S.M.A. 2003. Critical period of weed competition in transplant Aus rice. *Bangladesh Journal of Agriculture* 11(2) 1-9.
- Alim, A. 1982. Bangladesh Rice 18 Garden Road, Dhaka 15. Bangladesh (1<sup>st</sup> edition) pp 96-99.
- Anwar, S.M.S., Mamun, A.A., Nasim, M., Babur, H.M. 2011. Grain yield and yield attributes of boro rice as affected by cultivar and weed regime in haor area. *Pakistan Journal of Science and Research* 41(4) 208-211.
- BBS (Bangladesh Bureau of Statistics) 2017. Monthly Statistical Bulletin of Bangladesh. Bangladesh Bureau of Statistics, Statistic Division, Government of People's Republic of Bangladesh, Dhaka p 71.
- Bhat, M.A., Hussain, A., Ganai, M.A., Mushki, G.M. 2011. Effect of herbicides use alone and in combination on weeds and transplanted rice under temperate conditions of Kashmir. *Applied Biological Research* 13(3) 75-78.
- Biswas, P.K., and Salokhe, V.M. 2005. Effects of planting date, intensity of tiller separation and plant density on the yield of transplanted rice. *Journal of Agriculture Science* 137(3) 279-287. https://doi.org/10.1017/S0021859601001307

Chandrapala, A.G. 2009. Productivity of rice-maize cropping system as

influenced by crop establishment methods and nutrient management (S and Zn). *PhD thesis* submitted to Achraya NG. Ranga Agricultural University pp 176-181.

- Chowdhury, S.A., Majib, M.A., Haque, K.S., Islam, M., Rahman, M.M. 1993. Effect of variety on yield and nutritive value of rice straw. Asian Australian Journal of Animal Science 8(4) 329-335. https://doi.org/10.5713/ajas.1995.329
- Dwivedi, D.K., Kumar, A., Singh, K.N., Kumar, A. 1996. Efficacy of different rice planting methods under mid-upland ecosystem. *Journal of Applied Biology* 6(1-2) 128-130.
- Gomez, K.A., and Gomez, A.A. 1984. Statistical procedure for agricultural research. Second Edition, International Rice Research Institute, John Wiley and Sons. New York pp 1-340.
- Goel, A.C. and Verma, K.S. 2000. Comparative study of direct seeding and transplanting of rice. *Indian Journal of Agriculture Research* 34(3) 194-196.
- Hugar, A.Y., Chandrappa, H., Jayadeva, H.M., Satish, A. Mallikarjun, G.B. 2009. Influence of different establishment methods on yield and economics of rice. *Agriculture Science Digest* 29 (3) 202-205.
- Islam, A.K.M., Islam, M.T., Rahman, M.S., Rahman, M.A. Kim, Y. 2016. Investigation on selective mechanization for wet season rice cultivation in Bangladesh. *Journal of Biosystems Engineering*, 41(4) 294-303. https://doi.org/10.5307/JBE.2016.41.4.294
- Mahapatra, I.C., Singh, K.N., Pillai, K.G. Bapat, S.R. 1985. Rice soils and their management. *Indian Journal of Agronomy* 30 (1).
- Miah, M.N.H., Karim, M.A., Rahman, M.S., Islam, M.S. 1990. Performance of Nazersail mutants under different row spacings. Bangladesh Journal of Training and Development 3 31-34.
- Mridha, M.A., Nasiruddin, J.M., Siddique, S.B. 1991. Tiller separation on yield and area covered in rice. Proc of the 16 the Annual BAAS conference held on 5-7 July 1991, Dhaka p 67.
- Mukhupadhyay and Ghosh 1981. Integrated weed management in zero- till directseeded rice (*Oryza sativa*)–wheat (*Triticum aestivum*) cropping system. *IndianJournal of Agronomy* 52 (3) 198-203.
- Paul, S.K. 1999. Effect of row management and tiller separation on the growth and yield of transplant aman rice. *MS Thesis,* Department of Agronomy, BAU, Mymensingh pp 76-89.
- Pandey, S., and Velasco, L., 2005. Trends in crop establishment methods in Asia and research issues. In "Rice Is Life: Scientific

Perspectives for the 21st Century" (K. Toriyama, K. L. Heong, and B. Hardy, Eds.), pp. 178–181.

- Rahman, M.A. 1992. Critical period of weed competition in transplanted Boro rice. Bangladesh *Journal of Science and Research* 17(2) 151-156.
- Reddy, M.D., and Ghosh, B.C. 1987. Comparative efficiency of different planting methods in intermediate deep water (15-20 cm) rice. *Journal of Agricultural Science Cambridge* 108 573-577. https://doi.org/10.1017/S0021859600079971
- Rekha, K.B., Raju, M.S., Reddy, M.D. 2002. Effect of herbicides in transplanted rice. *Indian Journal of Weed Science* 34 (1&2) 123-125.
- Roy, B.R., Raju, M.S., Reddy, M.D. 1990. Weed control in rice a review. Indian Journal of Weed Science 5(1 & 2) 60-76.
- Sarkar, R.K., Sanjukta, D. Das, S. 2003. Yield of rainfed lowland rice with medium water depth under anaerobic direct seeding and transplanting. *Tropical Science* 43(4) 192-198. https://doi.org/10.1002/ts.117
- Shan, Sharma, G.D., Sharma, H.L. 2012. Utilization of weed plants as organic manures under different methods of rice establishment. *Indian Journal of Agricultural Sciences* 64 (3) 184-186.
- Sinha., and Talati. 2006. Effect of crop establishment methods, weed management and split nitrogen application on weeds and yield of rice (*Oryza sativa*). Indian Journal of Agricultural Sciences 75 (5) 285-287.
- Smith, R.J. 1981. Weeds of major economic importance in rice and yield

losses due to weed competition. In. Proceeding of the conference on weed control in rice. International Rice Research Institute, Los Banos, Laguna, Philippines pp 19-36.

- Sreelatha. 2011. Weed management in different rice cultures and their effects on wheat grown in rice-wheat sequence. *Indian Journal of Weed Science* 28 (1&2) 30-35.
- Sharma, G.D., and Sharma, H.L. 1994. Utilization of weed plants as organic manures under different methods of rice establishment. *Indian Journal of Agricultural Sciences* 64 (3) 184-186.
- Sreenivas. 1992. Effect of cultural practices on weed management in rainfed upland rice. *Indian Journal of Weed Science* 38(2) 119-121. https://doi.org/10.1080/09670879209371667
- Subramanian, E., James martin, G., Balasubramanian, R. 2006. Effect of integrated weed management practices on growth and their residual effect on succeeding pulse crop. *Indian Journal of Agronomy* 51 (2) 93-96.
- Walia, T., Yadhav, W., Singh, B. 2009. Effect of crop establishment method and weed management practice on rice (Oryza sativa) and associated weeds. *Indian Journal of Agronomy*. 51 (4). 301-303.
- Xiang, D. H., Ying F. R., Fang Li, Ding X.H., Fu, R.Y., Fang, L. 1999. A study on tiller ear bearing of direct seeded rice for yield up to 8.25 t ha<sup>-1</sup>. *China Rice* 2 18-19.
- Yeasmin, D.C., and Ye, D.C. 2008. Utilization of tillers in early hybrid rice with different planting methods. *China Rice* 2: 13-15.