Effectiveness of Convalescent Plasma Therapy in Critically Ill COVID-19 Patients: Early Experience from a Dedicated ICU of Bangladesh

Shahjad Hossain Md. Al Momen¹, Afroza Akhter², Md. Harun Ur Rashid³, Rumana Sultana⁴, Md. Zahedul Islam⁵

¹Assistant Professor, Department of Anaesthesiology and Intensive Care Medicine, Kurmitola General Hospital, Dhaka, ²Classified Specialist in Gynaecology and Obstetrics, Combined Military Hospital (CMH), Dhaka, ³Registrar, Department of Anaesthesiology and Intensive Care Medicine, Kurmitola General Hospital, Dhaka, ⁴Consultant, Department of Anaesthesiology and Intensive Care Medicine, Kurmitola General Hospital, ⁵Classified Anaesthesiologist, Combined Military Hospital (CMH), Dhaka

Corresponding Author: E-mail: shahjaddr@gmail.com

Abstract

Introduction: The management of severe or critical COVID-19 patients in the ICU includes supportive care as well as repurposed drugs and revival of old strategies like human convalescent plasma therapy (CPT) in the absence of specific therapy against SARS-CoV-2 virus. CPT appears to be an attractive treatment option as passive antibody transfer, but efficacy remains controversial.

Objectives: To determine the effectiveness of convalescent plasma therapy in management of critically illCOVID-19 patients admitted at the dedicated intensive care unit of Kurmitola General Hospital, Dhaka.

Study Method: All patients admitted in the ICU of Kurmitola General Hospital, Dhaka from 1st May to 30th September 2020 were included in this retrospective observational cohort study. The protocol wasapproved by the Ethical and Scientific Committee of the hospital. The clinical and treatment data of all participants were collected; and the association of CPT and mortality benefit was observed between the patients who received plasma therapy during ICU stay and who didn't. The statistical analysis was performed using the Windows based statistical software package SPSS version 25.

Results: A total of 228 critically illCOVID-19 patients were admitted to the ICU of Kurmitola General Hospital in the specified time period. Among them, 160 (70%) were male and 68 (30%) females. Mean age was 57.97 (95% CI 56.23-59.70) years. Important co-morbidities were obstructive airway diseases 160 (70.17%), hypertension 117 (51.31%) and diabetes mellitus 103 (45.17%). Only 53 (23.25%) patients received CPT during ICU stay. The median day of receiving CPT from the day of symptom onset was 12 (IQR 10-14) days in the survivor group and 18 (IQR 16-19) days in the non-survivor group (p<0.0001). All-cause ICU mortality was 29 (54.7%) in CPT group vs. 115 (65.7%) in Non-CPT group (p=0.146). The odds ratio of survival in CPT group was 0.757 (95% CI 0.528-1.085).

Conclusion: This retrospective cross-sectional study suggested that the efficacy of use of convalescent plasma in critical or severe COVID-19 patients admitted to ICU is conflicting for mortality benefit.

Key words: COVID-19, Convalescent plasma therapy, Intensive care unit, Bangladesh

(JBSA 2021; 34(1): 26-31)

Introduction:

The rapidly emerging coronavirus COVID-19 pandemic is the defining global health crisis of our time and the greatest challenge we have faced since World War Two. Since its emergence in Asia in 2019, the virus has spread to every continent and now reached the tragic milestone of more than two million deaths.¹

COVID-19 has a seemingly variable clinical presentation and progression, presenting with mild infection to severe disease to fatal illness.² Reports suggest that among those infected with severe acute respiratory syndrome coronavirus 2 (SARS-CoV-2), up to 20 percent develop severe disease requiring hospitalization.^{3,4}Approximately 14 to 29% of hospitalized patients with COVID-19

pneumonia require intensive care, primarily for respiratory support in the setting of hypoxic respiratory failure.⁵ The othercommon complications of COVID-19-related ARDS include acute kidney injury (AKI), elevated liver enzymes, and cardiac injury including cardiomyopathy, pericarditis, pericardial effusion, arrhythmia, and sudden cardiac death.⁶

Most infected people with SARS-CoV-2 have mild or moderate symptoms and recover without the need for extensive treatment. However, the management of patients suffering from severe or critical illness is challenging as there is no specific effective antiviral treatment currently available. Besides supportive care, healthcare providers across the globe are using repurposed drugs and older strategies to manage the COVID-19 patients admitted in hospital. Revival of convalescent plasma therapy (CPT) is such an old strategy. 8

CPT has been used since the 1900s in the prevention and management of various infectious diseases. Tits use was associated with reduced mortality during the 1918 influenza, 2003 SARS and 2009 influenza H1N1 pandemics. In this context, our national guideline has issued guidance for the administration of human convalescent plasma in severe or life threatening COVID-19.

CPT is a passive immunization strategy. It involves infusing patients with plasma obtained from people who have recovered from COVID-19. Convalescent plasma (CP) contains neutralizing antibodies, anti-inflammatory cytokines, clotting factors, natural antibodies, defensins, pentraxins and other undefined proteins, which help to neutralize the pathogen by potent anti-viral activity. Besides, CPT may cause immunomodulation via amelioration of severe inflammatory response seen in cases of COVID-19 with "Cytokine storm" driven by IL-1â, IL-2, IL-6, IL-17, IL-8 and TNFá. Thereby reducing pulmonary damage and fibrosis. ¹¹

However, there is conflicting evidence about the efficacy of convalescent plasma for treating COVID-19. Many observational studies have found the association between convalescent plasma and reduced mortality, hospital stay and viral load in patients with COVID-19. But, out of only three randomized controlled trials published till now, neither have shown mortality benefit. So, published systematic review remained undecided

on both safety and effectiveness of CPT as a treatment option in patients admitted to hospital with COVID-19.8,12

Our ICU population of Kurmitola General Hospital (KGH), Bangladesh comprises of patients with "Severe" and "Critical" COVID-19. The purpose of this study was to find out the outcome of CPT in our patients with COVID-19 by retrospective analysis of patients' data and to highlight the role of CPT as a therapeutic option in the management of the current global pandemic COVID-19 pandemic in a resource constraint setting like Bangladesh.

Materials and Methods:

This retrospective observational cohort study was conducted in the COVID dedicated ICU of Kurmitola General Hospital, Dhaka from 1st May to 30th September 2020.A total of 228 RT-PCR confirmed critically ill COVID-19 patients who had been admitted in this specified time period were enrolled in this study. The protocol wasapproved by the Ethical and Scientific Committee of KGH. Patients data were collected in a Case Record Form (CRF) by analyzing patients' registrar, patient assessment and treatment sheet and ICU follow up form. The administration of CPT was decided solely by the treating physician. Patients who received convalescent plasma therapy were compared to patients who didn't. The primary outcome was all cause ICU mortality. Categorical variables were reported as count and percentage. Normally distributed continuous data were presented as mean and 95% confidence interval whereas non-normally distributed data as median and interquartile range (IQR). To determine any association between two categorical variables Chisquare test or Fisher's exact test was used. Quantitative data was compared using Mann-Whitney U test. All p-value at or below 0.05 was considered as significant. The statistical analysis was performed using the Windows based statistical software package SPSS version 25.

Results:

A total of 228 RT-PCR confirmed COVID patients were admitted to the ICU of KurmitolaGeneral Hospital between May, 2020 to September, 2020.

Figure-1 shows distribution of participants according to sex. Among 228 patients, 160 (70%) were male and 68 (30%) females. Male: Female was 2.35:1.

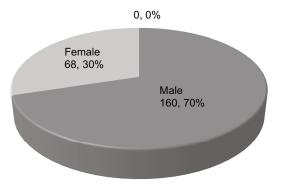


Figure-I Distribution of patients according to sex (N=228)

Table-I shows the age distribution of study subjects. Twenty-eight point five one percent patient belonged to 51-60 year age group and 25% patients belonged to 61-70 year age group. Their mean age was 57.97 (95% CI 56.23-59.70) years.

Table-I Distribution of patients according to age (N=228)

Age Group	Frequency (n)	Percentage (%)
≤40 years	23	10.09%
41-50 years	40	17.54%
51-60 years	65	28.51%
61-70 years	57	25.00%
≥71 years	43	18.86%
Total	228	100%

Mean (95% CI)57.97 (56.23-59.70)

Figure-II shows distribution of patients receiving CPT stratified by age group. Though highest 65 (28.51%) patients were within the age group of 61-70 years, it was the age group 51-60 years that received the most plasma therapy 18 (47.17%) followed by age group 41-50 years.

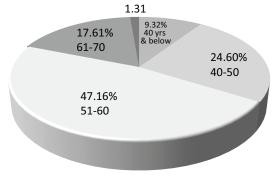


Figure 2 Distribution of patients receiving CPT stratified by age group

Table-II shows distribution of co-morbidities stratified by CPT. Important co-morbidities were obstructive airway diseases 160 (70.17%), hypertension 117 (51.31%) and diabetes mellitus 103 (45.17%). All patients received Anticoagulant and Corticosteroid. But, out of 228, only 53 (23.25%) patients received one unit (200 ml) of CPT.

Table-II: Distribution of co-morbidities stratified by CPT

Co-morbidities	Convale	scent	Total (% of
I	Plasma T	y total	
	Yes	No	population)
Hypertension	36	81	117 (51.31%)
Ischaemic heart disea	ise 17	51	68 (29.82%)
Diabetes mellitus	30	73	103 (45.17%)
Chronic kidney diseas	se 9	31	40 (17.54%)
Obstructive airway di	sease41	119	160 (70.17%)
Stroke	2	53	55 (24.12%)
Obesity	8	48	56 (24.56%)
Chronic liver disease	7	20	27 (11.84%)
Malignancy	2	6	8 (3.50%)
No co-morbidities	13	20	33 (14.47%)

Table-III shows that all-cause ICU mortality was 29(54.7%) in CPT group vs. 115(65.7%) in Non-CPT group, but didn't reach statistical significance (p=0.146). The odds ratio of survival in CPT group was 0.757 (95% CI 0.528-1.085).

Table-III All-cause ICU mortality in relation to CP

CPT	Mortality	Survived	p-value	
	(% with CPT group)			
Yes (n=53)	29 (54.7%)	24 (45.3%)	0.146	
No (n=175)	115 (65.7%)	60 (34.4%)		

The median day of receiving CPT from the day of symptom onset was 12 (IQR 10-14) days in the survivor group and 18 (IQR 16-19) days in the non-survivor group (Figure-III), Mann Whitney U test revealed p<0.0001 which was statistically significant.

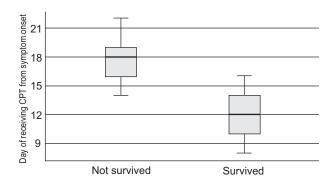


Figure-3 Day of receiving CPT from symptom onset stratified by survivability (n=53)

Discussion:

Taking into account the limited data available for the treatment of COVID-19, long-established and traditional interventions have re-emerged as viable options in the regulation of this disease. Nevertheless, convalescent plasma therapy (CPT) has recently become the focus of attention as it has earlier evidence supporting this CPT as a treatment option among COVID-19 patients. ¹³

In this retrospective analysis of a cohort of 228 patients admitted in ICU of KGH over a period of five months, male were found to be more than female (M:F=2.35:1) which correlates with other studies. ^{14,15}Older age group is vulnerable for COVID-19 as well as ICU hospitalization, ¹⁰but it was found in our observation that besides older age (>60 years), a significant proportion of our ICU population was below 50 years of age (27%).

Out of 228 patients, only 33 (14.47%) patients had no past co-morbidities. A history of obstructive airway diseases was found in 160 (70.17%) patients besides hypertension 117 (51.31%) and Diabetes mellitus 103 (45.17%). These are known to be the risk factors for COVID-19 disease progression. ¹⁶

Recent studies in Bangladesh¹⁷and other countries^{18,19}revealed convalescent plasma therapy as an evolving defensive treatment option for near-fatal cases of COVID-19. Convalescent plasma therapy (CPT) is also recommended in our national guideline for severe or critical COVID-19 (11-covid guide). However, only 53 (25.23%) patients received CPT in this present observation. Dose was single unit (200 ml) for all patients. The antibody titerwas unknown. High antibody titer was found to be effective in some studies.^{20,21}

Those patients who survived after CPT actually received it earlier than those who didn't survive. The median day of receiving CPT from the day of symptom onset was 12 (IQR 10-14) days in case of survivor group compared to 18 (IQR 16-19) days for non-survivor group which was statistically significant (p < 0.0001). But, when comparison was made against the patients who didn't receive CPT during ICU stay, all-cause mortality was not statistically different between CPT group 29 (54.7%) vs. non-CPT group 115 (65.7%) (p = 0.146). The only available published RCT on CPT on COVID-19 till now, the "PLACID" trial concluded that convalescent plasma was not associated with a reduction of severity or all-cause mortality.8This study revealed an odd ratio of survival in CPT group 0.757 (95% CI 0.528-1.085) translating to "low to almost no" association between CPT and patient survival. Future research could explore using only plasma with high levels of neutralizing antibodies, to see if this might be more effective.

Limitations

This observational study was subjected to information bias and confusion bias as all information were collected from record documents. We were unable to collect data on detailed physical examination and standardized laboratory investigations for all cases. Being a retrospective study, attempt to limit the confounders was not possible. The associations of co-morbidities with mortalities in critically ill COVID-19 patients of this study are also needed to be evaluated in further multicenter prospective studies with larger cohort and extended follow-up.

Conclusion:

This retrospective study represented that the efficacy of convalescent plasma in critical or severe COVID-19 patients admitted to ICU is conflicting. The mortality benefit is yet needed to be established by randomized control trial. The antibody concentration of plasma and day of administration since the onset of symptom as well as disease severity status might play role in determining the mortality benefit in COVID-19. Further prospective studies should be conducted to verify the study findings.

Acknowledgement:

Authors acknowledge Brigadier General Dr. Jamil Ahmed, Director, Kurmitola General Hospital and the COVID-19 management team consisting of the faculty and all staffs from the Department of Anaesthesia & Intensive Care who helped in setting up of a dedicated facility for COVID-19-positive patients, and their management protocol.

References

- COVID-19 pandemic: Humanity needs leadership and solidarity to defeat the coronavirus; https://www.undp.org/content/ undp/en/home/coronavirus.html
- Suleyman G, Fadel RA, Malette KM, Hammond C, Abdulla H, Entz A. Clinical characteristics and morbidity associated with coronavirus disease 2019 in a series of patients in metropolitan Detroit. JAMA Netw Open [Internet]. 2020; 3 (6): e2012270. JAMA. 2020;323:2052
- 3. Huang C, Wang Y, Li X, Ren L, Zhao J, Hu Y, Zhang L, Fan G, Xu J, Gu X, Cheng Z. Clinical features of patients infected with 2019 novel coronavirus in Wuhan, China. The lancet. 2020 Feb 15;395(10223):497-506.
- 4. Yang X, Yu Y, Xu J, Shu H, Liu H, Wu Y, Zhang L, Yu Z, Fang M, Yu T, Wang Y. Clinical course and outcomes of critically ill patients with SARS-CoV-2 pneumonia in Wuhan, China: a single-centered, retrospective, observational study. The Lancet Respiratory Medicine. 2020 May 1;8(5):475-81.
- Rodríguez-Morales AJ, Balbin-Ramon GJ, Rabaan AA, Sah R, Dhama K, Paniz-Mondolfi A, Pagliano13 P, Esposito13 S. Genomic Epidemiology and its importance in the study of the COVID-19 pandemic. genomics. 2020 Jan 1;1:3.
- 6. COVID-19: Critical care and airway management issues; https://www.uptodate.com/contents/covid-19-critical-care-and-airway-management-issues7.
- 7. Ouyang J, Isnard S, Lin J, Fombuena B, Peng X, Routy JP, Chen Y. Convalescent Plasma: The Relay Baton in the Race for Coronavirus Disease 2019 Treatment. Frontiers in immunology. 2020 Sep 23;11:2424.
- 8. Agarwal A, Mukherjee A, Kumar G, Chatterjee P, Bhatnagar T, Malhotra P.

- Convalescent plasma in the management of moderate covid-19 in adults in India: open label phase II multicentrerandomised controlled trial (PLACID Trial). BMJ [Internet]. 2020 Oct 22 [cited 2020 Dec 2];371. Available from: https://www.bmj.com/content/371/bmj.m3939
- 9. Casadevall A, Joyner MJ, Pirofski LA. A randomized trial of convalescent plasma for COVID-19—potentially hopeful signals. Jama. 2020 Aug 4;324(5):455-7.
- 10. COVID_Guideline_v8_2.pdf [Internet]. [cited 2020 Dec 2]. Available from: https://dghs.gov.bd/images/docs/Guideline/COVID_Guideline_v8_2.pdf
- 11. Rojas M, Rodríguez Y, Monsalve DM, Acosta-Ampudia Y, Camacho B, Gallo JE, Rojas-Villarraga A, Ramírez-Santana C, Díaz-Coronado JC, Manrique R, Mantilla RD. Convalescent plasma in Covid-19: Possible mechanisms of action. Autoimmunity reviews. 2020 May 5:102554.
- 12. Wooding DJ, Bach H. Treatment of COVID-19 with convalescent plasma: lessons from past coronavirus outbreaks. Clinical Microbiology and Infection. 2020 Aug 11.
- Wong HK, Lee CK. Pivotal role of convalescent plasma in managing emerging infectious diseases. Voxsanguinis. 2020 Oct;115(7):545-7.
- 14. Akram A, Yeasmin M, Khan TE, Khan MA, Monir MB, Tarana MN, Arina S, Molla MM, Nafisa T, Yusuf MA, Badiuzzaman S. Demographic Characteristics of 1082 Positive Cases of COVID-19 Patients: Experience at National Referral Laboratory of Bangladesh. Bangladesh Journal of Infectious Diseases. 2020 Nov 8:S22-6.
- 15. Biswas S, Azad KA, Hoque MM, Mowla SG, Banu SS, Sharmin R, Shamsuzzaman SM. Real Time-PCR (RT-PCR) Positivity for SARS-CoV-2 in Suspected COVID-19 Patients Presented in a Tertiary Care Hospital. Journal of Bangladesh College of Physicians and Surgeons. 2020 Jun 9:67-70.
- 16. Shen C, Wang Z, Zhao F, Yang Y, Li J, Yuan J, Wang F, Li D, Yang M, Xing L, Wei J.

- Treatment of 5 critically ill patients with COVID-19 with convalescent plasma. Jama. 2020 Apr 28;323(16):1582-9.
- 17. Samad N, Sodunke TE, Banna HA, Sapkota A, Fatema AN, Iskandar K, Jahan D, Hardcastle TC, Nusrat T, Chowdhury TS, Haque M. Convalescent Plasma Therapy for Management of COVID-19: Perspectives and Deployment in the Current Global Pandemic. Risk ManagHealthc Policy. 2020;13:2707-2728, https://doi.org/10.2147/RMHP.S281388
- Duan K, Liu B, Li C, Zhang H, Yu T, Qu J, Zhou M, Chen L, Meng S, Hu Y, Peng C. Effectiveness of convalescent plasma therapy in severe COVID-19 patients. Proceedings of the National Academy of Sciences. 2020 Apr 28;117(17):9490-6.

- 19. Chen L, Xiong J, Bao L, Shi Y. Convalescent plasma as a potential therapy for COVID-19. The Lancet Infectious Diseases. 2020 Apr 1;20(4):398-400.
- 20. Chai KL, Valk SJ, Piechotta V, Kimber C, Monsef I, Doree C, Wood EM, Lamikanra AA, Roberts DJ, McQuilten Z, So-Osman C. Convalescent plasma or hyperimmune immunoglobulin for people with COVID 19: a living systematic review. Cochrane Database of Systematic Reviews. 2020(10).
- 21. Joyner MJ, Senefeld JW, Klassen SA, Mills JR, Johnson PW, Theel ES, Wiggins CC, Bruno KA, Klompas AM, Lesser ER, Kunze KL. Effect of convalescent plasma on mortality among hospitalized patients with COVID-19: initial three-month experience. MedRxiv. 2020 Jan 1.