

**Progressive Agriculture** Journal homepage:http://www.banglajol.info/index.php/PA



# Estimation of supplemental irrigation for *Aman* rice cultivation in Bogra and Dinajpur districts of Bangladesh

R Sen, NN Karim, MT Islam, AKM Adham<sup>\*</sup>

Department of Irrigation and Water Management, Bangladesh Agricultural University, Mymensingh 2202, Bangladesh

## Abstract

A study was carried out to analyze the rainfall and evapotranspiration for successful planning of two aman rice varieties i.e., BRRI dhan33 and BRRI dhan34 in Bogra and Dinajpur districts of Bangladesh. Reference crop evapotranspiration (ET<sub>0</sub>) was determined by employing the FAO Penman-Monteith method. By multiplying ET<sub>0</sub>by crop coefficient (Kc) actual evapotranspiration of the two rice varieties at different growth stages was determined. Probability analysis was done by Weibull's method and the expected rainfall and actual evapotranspiration at 75% probability level were estimated for different growth stages of BRRI dhan33 and BRRI dhan34 for 14 years. The results revealed that the ETc varied over the total growing season. After probability analysis, the supplemental irrigation was calculated for BRRI dhan33 during mid and late stages; but for BRRI dhan34, it was calculated during development, mid and late stages in Bogra and Dinajpur districts. The study was found quite effective to assess the water availability period for aman cultivation and to indicate when supplemental irrigation is necessary. These results may enable to optimize utilization of valuable water resources and will help to create an irrigation schedule for BRRI dhan34 for their successful cultivation.

Key words: Crop planning, rainfall, ETc, probability, supplemental irrigation

Progressive Agriculturists. All rights reserve

\*Corresponding Author: adhamiwm@gmail.com

#### Introduction

Climate change is an extremely crucial issue in the present world and Bangladesh ranks as the nation most vulnerable to the impacts of climate change. The annual rainfall in the country ranges from 2300 to 2600 mm, but its distribution is uneven. About 70 to 80% of the total rainfall occurs during the months from June to September, leaving the most productive dry season (November to March) with inadequate rainfall for crop growth. It has been predicted that due to climate change, there will be a steady increase in temperature and change in rainfall pattern of Bangladesh (IPCC, 2007). Higher evapotranspiration due to temperature

rise will demand higher amount of water for irrigation. At the same time, the higher temperature will change crop physiology and shorten crop growth period, which, in turn, will reduce irrigation days. As climate differs with its regional settings, the rainfall and evapotranspiration rate will also differ for Bangladesh. For the upcoming environmental stresses on water, the evapotranspiration rate is very important to manipulate and compute the water requirement regionally to manage the national water demands effectively. On the other hand, rainfall is the leading climatic event to influence crop production in particular and agriculture in general. Better crop management calls for minimization of the effects of variation of rainfall, especially in rain-fed areas. According to Bangladesh Rice Research Institute (BRRI, 1991), aman is almost a completely rain-fed rice that grows in the months of monsoon, although it requires supplemental irrigation during planting and, sometimes, in the flowering stage, depending on the availability of rainfall. Peterson et al. (1995) analyzed rainfall and evapotranspiration data to determine the rainfall excess and deficit periods in order to aid crop planning and water management practices. Comprehensive information on irrigation requirement and probability of rainfall is required for planning of irrigation strategy and development of appropriate irrigation scheduling for different cropping systems. This study is done for identifying the dependable rainfall and water requirement at every stage of aman rice (two varieties) for providing accurate amount of water at every stage in future. Irrigation has a direct relationship to the crop yield; if irrigation requirement increases, the production cost also increases. By knowing the demand of crop-water requirement statistically, it will be possible to optimize utilization of valuable water resources. Therefore,

supplemental irrigation is an effective response to alleviate the adverse impact of soil moisture stress during dry spells on the yield of rain-fed crops. This study may help sustaining agricultural production to contribute in the food security of the country.

# **Materials and Methods**

Data collection: The study was carried out for two districts of Bangladesh, namely, Bogra and Dinajpur to analyze the rainfall and evapotranspiration for planning of irrigation of two aman rice varieties i.e., BRRI dhan33 and BRRI dhan34. Climatic data like daily rainfall, daily maximum and minimum temperature, maximum and minimum relative humidity, wind speed and sunshine hour were collected for a period of 14 (1997 - 2010)from the Bangladesh years Meteorological Department, Dhaka, Bangladesh. For the two rice varieties, their year of release, growing period, and time of seed sowing, seedling age and growing period of each variety were collected from Bangladesh Rice Research Institute (BRRI, 2006) and a staggered transplanting time was considered.

Table 1. Name of rice varieties, year of release, and time of transplanting and growing period

Season		Parameters											
	Variety	Released year	Transplant time	Height, cm	Harvest time	Growing period, day							
Aman	BRRI dhan33	1997	1 <sup>st</sup> July–31 <sup>st</sup> July	100	26 <sup>th</sup> October-26 <sup>th</sup> November	118							
	BRRI dhan34	1997	20 <sup>th</sup> July – 25 <sup>th</sup> July	117	2 <sup>nd</sup> December-7 <sup>th</sup> December	135							

*Missing data interpretation:* Some of the rainfall data were found partially missing for the selected study area and these were calculated by simple arithmetic mean method as

Where  $P_x$  is data of missing station;  $P_1$ ,  $P_2$ ....,  $P_n$  are data of index stations and n is the number of index stations.

*Reference crop evapotranspiration:* The Penman-Monteith method is recommended as the sole standard method of determination of  $ET_0$  by FAO (Allen *et al.*, 1998).

$$ET_{o} = \frac{0.408 \ (R_{n}-G) + \gamma \frac{900}{T+273} u_{2} \ (e_{s}-e_{a})}{+ \gamma (1+0.34u_{2})} \dots \dots \dots (2)$$

Where,  $ET_0$  is reference crop evapotranspiration (mm/day),  $R_n$  is net radiation at the crop surface (MJ/m<sup>2</sup>/day), G is soil heat flux density (MJ/m<sup>2</sup>/day), T is air temperature at 2 m height (°C),  $u_2$  is wind speed at 2 m height (m/s),  $e_s$  is saturation vapor pressure (kPa),  $e_a$  is actual vapor pressure (kPa),  $(e_s-e_a)$  is saturation vapor pressure deficit (kPa), is slope of vapor pressure curve ( kPa/°C) and  $\gamma$  is psychometric constant (kPa/°C).

*Crop coefficient:* Crop coefficient (Kc) is defined as a ratio of actual crop evapotranspiration to the reference crop evapotranspiration. The growing period of rice has four distinct growth stages: initial, crop development, mid-season and late season. The crop coefficient,  $K_c$ , of rice was taken as 1.05 for initial stage (FAO, 2006). The equation for determination of crop coefficient at mid stage is:

$$K_{cmid} = 1.20 + [0.04(u_2 \ 2) \ 0.004(RH_{min} \ 45)](\frac{h}{2})^{0.3} \dots (3)$$

Where,  $K_{cmid}$  is crop coefficient for mid-season stage,  $u_2$  is mean daily wind speed at 2 m height over grass during the mid-season growth stage (m/s), RH<sub>min</sub> is mean daily minimum relative humidity during the mid-season growth stage (%), and h is the mean plant height during the mid-season stage (m).

Similarly, for determination of crop coefficient at late stage is:

$$K_{cend} = 0.90 + [0.04(u_2 \ 2) \ 0.004(RH_{min} \ 45)](\frac{h}{2})^{0.3} \ \dots \dots \ (4)$$

Where,  $K_{cmid}$  is crop coefficient for late-season stage,  $u_2$  is mean daily wind speed at 2 m height over grass during the late-season growth stage (m/s),  $RH_{min}$  is mean daily minimum relative humidity during the late-

season growth stage (%), and h is the mean plant height during the late-season stage (m). Finally, the crop coefficient at development stage is:

$$K_{cdev} = K_{cprev} + \left[\frac{\{i - \sum(L_{prev})\}}{L_{stage}}\right] \times (K_{cnext} \quad K_{cprev})$$
.....(5)

Where,  $K_{cdev}$  is crop coefficient of rice at crop development stage, i is the day number within the growing season (1...... length of the growing season),  $L_{stage}$  is length of the stage under consideration (day), $\Sigma$ ( $L_{prev}$ ) is sum of lengths of all previous stages (day),  $K_{cnext}$  is crop coefficient at the beginning of next stage and  $K_{cprev}$  is crop coefficient at the end of previous stage.

Actual crop evapotranspiration: Actual crop evapotranspiration was found by multiplying  $ET_0$  by  $K_c$ 

Where,  $ET_{crop}$  is actual evapotranspiration (mm/day),  $K_c$  is crop coefficient at different growing stages and  $ET_0$  is reference crop evapotranspiration at different growing stages of rice(mm/day).

Weibull's ranking method was used for probability analysis of 14 years' data (1997-2010). Probability was calculated as follows:

$$\mathsf{P} = \frac{\mathsf{m}}{\mathsf{N}+1} \times 100 \dots (7)$$

Where, N is total number of data and m is order or rank of the observation from the highest value.

The expected rainfall and actual evapotranspiration at probability level of 75% was estimated for different growth stages of BRRI dhan33 and BRRI dhan34 from 1997 to 2010 (14years).

*Supplemental irrigation*: Supplemental irrigation (SI)at different growth stages of rice in aman seasons under Bogra and Dinajpur districts was calculated by:

 $SI = Actual evapotranspiration - Rainfall \dots (8)$ 

#### **Results and Discussion**

Actual evapotranspiration of BRRI dhan33 and BRRI dhan34 in Bogra district: Actual evapotranspiration of BRRI dhan33 and BRRI dhan34 at different growth stages for two transplanting times in Bogra district are given in Table 2 and Table 3, respectively. Actual evapotranspiration of different rice varieties varied due to crop coefficient, reference crop evapotranspiration, length of growing stages and total growing season. In Table 2, the actual evapotranspiration of BRRI dhan33 for the first transplantingtime varied from 27 to 57 mm in initial stage, 99 to 168 mm in crop development stage, 103 to 187 mm in mid stage and 34 to 59 mm in late stage for the second transplantingtime, it varied from 29 to 57 mm in initial stage, 107 to 165 mm in crop development stage, 99 to 165 mm in mid stage and 32 to 46 mm in late stage. In Table 3, actual

evapotranspiration of BRRI dhan34 for the first transplantingtime varied from 34 to 52 mm in initial stage, 189 to 250 mm in crop development stage, 99 to 166 mm in mid stage and 16 to 90 mm in late stage for the second transplantingtime, it varied from 37 to 54 mm in initial stage, 192 to 245 mm in crop development stage, 92 to 144 mm in mid stage and 24 to 42 mm in late stage. Higher actual crop evapotranspiration was obtained due to higher values of reference crop evapotranspiration and crop coefficientand the lowest actual crop evapotranspiration was obtained due to lower values of reference crop evapotranspiration and crop coefficient in the said growth stages except initial stage. The highest and lowest actual crop evapotranspiration values were obtained due to higher and lower values of reference crop evapotranspiration in the initial stage.

Table 2. Actual	evapotransi	piration of BRRI	dhan33 in Bogra l	District for two	o different transr	lanting times

		Actual evapotra	nspiration	(mm) at d	ifferent gr	owth stages of B	RRI dhan3.	3		
		1 <sup>st</sup> transp	lant		2 <sup>nd</sup> transplant					
Year	Initial	Crop	Mid	Late	Initial	Crop	Mid	Late		
		development	season	season		development	season	season		
1997	48	159	161	58	56	158	150	45		
1998	57	168	187	44	52	134	187	38		
1999	41	137	146	59	31	145	137	44		
2000	44	154	165	46	46	149	143	39		
2001	43	142	156	35	38	137	134	43		
2002	39	134	143	44	35	126	123	37		
2003	37	127	134	52	46	131	127	41		
2004	35	122	131	40	32	152	112	35		
2005	34	120	128	28	37	119	122	24		
2006	28	100	113	34	29	110	105	33		
2007	28	112	120	40	38	134	99	42		
2008	27	99	103	34	34	128	142	35		
2009	38	132	137	56	27	135	131	42		
2010	33	116	124	37	57	165	165	34		

	Actual evapotranspiration (mm) at different growth stages of BRRI dhan34												
		1 <sup>st</sup> transp	olant		2 <sup>nd</sup> transplant								
Year	Initial	Crop	Mid	Late	Initial	Crop	Mid	Late					
		development	season	season		development	season	season					
1997	51	239	157	47	51	225	136	41					
1998	42	250	166	19	54	245	143	42					
1999	50	223	154	16	50	212	124	40					
2000	48	250	151	60	52	234	139	42					
2001	51	243	160	28	49	203	133	39					
2002	37	224	150	44	47	192	127	37					
2003	42	211	136	46	48	199	139	38					
2004	40	207	131	90	45	152	121	35					
2005	44	215	141	42	46	186	133	36					
2006	38	195	121	70	43	172	119	30					
2007	36	188	120	30	42	162	106	24					
2008	39	200	125	38	44	175	116	33					
2009	34	179	99	6	39	150	98	26					
2010	42	189	113	27	37	134	92	32					

Table 3. Actual evapotranspiration of BRRI dhan34 in Bogra Districtfor two different transplanting times

Actual evapotranspiration of BRRI dhan33 and BRRI dhan34 in Dinajpur district: Actual evapotranspiration of BRRI dhan33 and BRRI dhan34 at different growth stages for transplanting times in Dinajpur district are given in Table 4 and Table 5, respectively. Actual evapotranspiration of different rice varieties varied due to crop coefficient, reference crop evapotranspiration, length of growing stages and total growing season. Actual evapotranspiration of BRRI dhan33 for the first transplanting time varied from 26 to 55 mm in initial stage, 83 to 157 mm in crop development stage, 94 to 163 mm in mid stage and 31 to 50 mm in late stage (Table 4). For the second transplanting time, it varied from 26 to 52 mm in initial stage, 75 to 139 mm in crop development stage, 75 to 127 mm in mid stage and 13 to 29 mm in late stage. Actual evapotranspiration of BRRI dhan34 at the first transplanting time varied from 30 to 48 mm in initial stage, 131 to 223 mm in crop development stage, 78 to 138 mm in mid stage and 23 to 40 mm in late stage

(Table 5). For the second transplanting time, it varied from 28to 52 mm in initial stage, 127 to 230 mm in crop development stage, 92 to 129 mm in mid stage and 35 to 45 mm in late stage. Higher actual crop evapotranspiration was obtained due to higher values of reference crop evapotranspiration and crop coefficient and lowest actual crop evapotranspiration was obtained due to lower values of reference crop evapotranspiration and crop coefficient in the said growth stages except initial stage.

Supplemental irrigation in Bogra District: The deficiency of water at different growing stages of BRRI dhan33 and BRRI dhan34 for Bogra district is provided in the Table 6 and Table 7, respectively. For BRRI dhan33 (Table 6), based on dependable rainfall and actual crop evapotranspiration at 75% probability level, the deficiency of water occurred during the midstage and late stage for  $1^{st}$  transplanting time (Figure 1), and development stage, mid stage and late stage for the  $2^{nd}$  transplanting time (Figure 2).

		Actual evapot	ranspiratio	n (mm) at d	lifferent gr	owth stages of B	RRI dhan33			
		1 <sup>st</sup> transp	olant		2 <sup>nd</sup> transplant					
Year	Initial	Crop	Mid	Late	Initial	Crop	Mid	Late		
		development	season	season		development	season	season		
1997	55	149	148	50	46	121	113	27		
1998	50	137	140	44	51	138	127	29		
1999	56	156	163	34	33	120	112	25		
2000	37	134	137	43	37	114	107	24		
2001	52	142	142	48	33	108	98	23		
2002	33	144	155	39	51	126	124	28		
2003	53	130	131	23	33	104	97	22		
2004	31	127	125	47	26	88	75	18		
2005	38	112	120	40	32	98	89	20		
2006	30	123	113	32	21	92	80	17		
2007	29	145	120	27	31	92	89	18		
2008	21	123	110	36	26	75	69	13		
2009	32	96	106	36	32	104	92	20		
2010	26	83	94	24	40	118	118	26		

Table 4. Actual evapotranspiration of BRRI dhan33 in Dinajpur Districtfor two different transplanting times

Table 5. Actual evapotrans	piration of BRRI dhan34 in I	Dinaipur Districtfor two	different transplanting times

		Actual evapot	ranspiratio	on (mm) at	different g	rowth stages of B	RRI dhan34				
		1 <sup>st</sup> transp	olant			2 <sup>nd</sup> transplant					
Year	Initial	Crop	Mid	Late	Initial	Crop	Mid	Late			
		development	season	season		development	season	season			
1997	47	223	108	38	51	211	124	33			
1998	46	212	106	37	46	195	118	42			
1999	45	205	104	36	51	202	121	42			
2000	48	237	130	40	44	175	110	39			
2001	42	187	98	32	45	182	124	41			
2002	44	197	99	34	46	191	117	32			
2003	42	182	96	23	43	171	110	39			
2004	38	173	95	31	41	165	108	31			
2005	37	159	91	22	30	156	112	37			
2006	38	167	95	30	36	162	104	29			
2007	37	141	83	24	28	141	91	36			
2008	49	248	138	42	41	127	92	30			
2009	30	131	78	23	33	147	100	36			
2010	37	148	87	25	52	230	129	45			

Similarly, the water deficiency period for BRRI dhan34 (Table 7) was detected as mid stage and late stage for 1<sup>st</sup> transplanting (Figure 3) and 2<sup>nd</sup> transplanting time (Figure 4). The shortage of rainfall

was responsible for deficiency of water. Hence, in this deficiency period, irrigation is essential for successful crop production.

 Table 6. Supplemental irrigation for BRRI dhan33 in Bogra District (rainfall and ET<sub>c</sub> at 75% probability level) for two different transplanting times

	BRRI dhan33											
		1 <sup>st</sup> tı	ansplant			$2^{nd}$ t	ransplant					
Stage	R.f <sup>*</sup> (mm)	ET <sub>c</sub> * (mm)	S.I <sup>*</sup> (mm)	Remarks	R.f (mm)	ET <sub>c</sub> (mm)	S.I (mm)	Remarks				
Establishment	52	42	_	No need of	102	32	_	No need of				
stage				irrigation				irrigation				
Development	128	110	_	No need of	87	98	11	Irrigation				
stage				irrigation				is needed				
Mid stage	102	129	27	Irrigation is	83	123	42	Irrigation				
				needed				is needed				
Late stage	32	42	12	Irrigation is	0	39	39	Irrigation				
				needed				is needed				

\*R.f-Rainfall, ET<sub>c</sub>-Actual crop evapotranspiration, S.I - Supplemental irrigation

 Table 7. Supplemental irrigation for BRRI dhan34 in Bogra District (rainfall and ET<sub>c</sub> at 75% probability level) for two different transplanting times

		BRRI dhan34											
		1 <sup>st</sup> tra	ansplant		2 <sup>nd</sup> transplant								
Stage	R.f <sup>*</sup>	ET <sub>c</sub> *	S.I <sup>*</sup>	Remarks	R.f	ET <sub>c</sub>	S.I	Remarks					
	(mm)	(mm)	(mm)		(mm)	(mm)	(mm)						
Establishment	60	34		No need of	55	39	_	No need of					
stage				irrigation				irrigation					
Development	193	177	_	No need of	223	161	_	No need of					
stage				irrigation				irrigation					
Mid stage	47	113	66	Irrigation	68	102	34	Irrigation					
				is needed				is needed					
Late stage	0	18	18	Irrigation	0	32	32	Irrigation					
				is needed				is needed					

\*R.f-Rainfall, ET<sub>c</sub>-Actual crop evapotranspiration, S.I - Supplemental irrigation

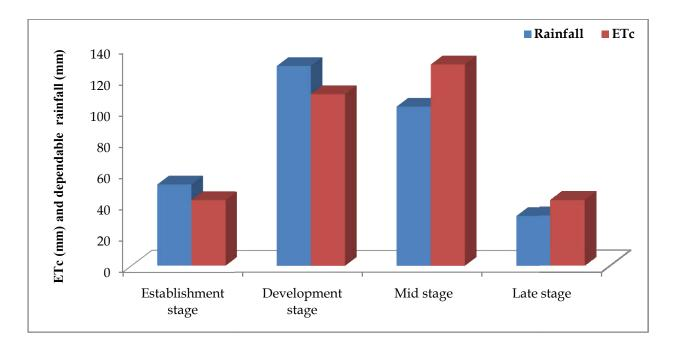
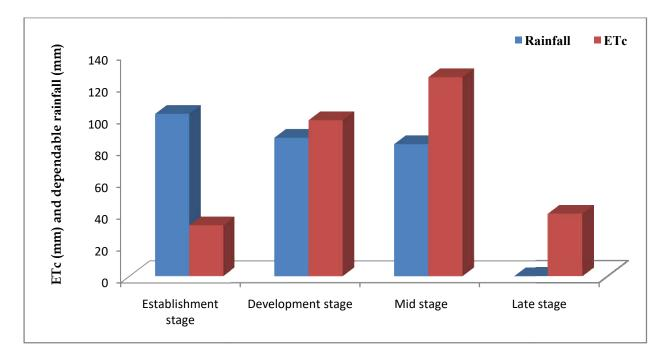


Figure 1. Dependable rainfall at 75% probability as compared to ET<sub>c</sub>at initial, development, mid and late stages of BRRI dhan33 for 1<sup>st</sup> transplanting time in Bogra district



**Figure 2.** Dependable rainfall at 75% probability as compared to ET<sub>c</sub>at initial, development, mid and late stages of BRRI dhan33 for 2<sup>nd</sup> transplanting time in Bogra district

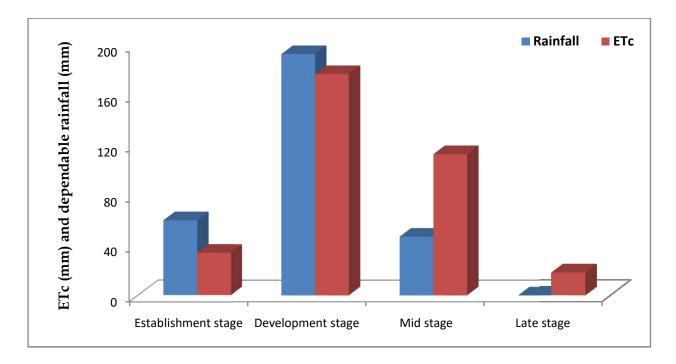
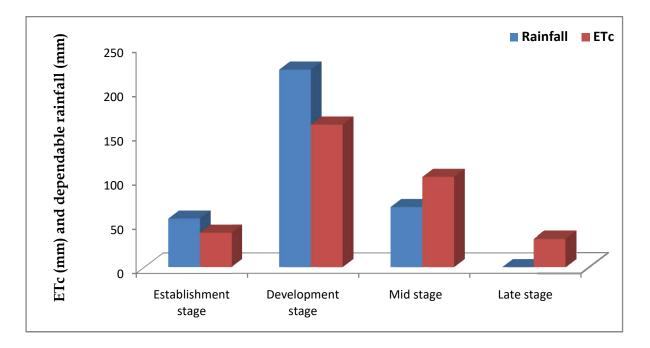


Figure 3. Dependable rainfall at 75% probability as compared to ET<sub>c</sub>atinitial, development, mid and late stages of BRRI dhan34 for 1<sup>st</sup> transplanting time in Bogra district



**Figure 4.** Dependable rainfall at 75% probability as compared to ET<sub>c</sub>atinitial, development, mid and late stages of BRRI dhan34 for 2<sup>nd</sup> transplanting time in Bogra district

Supplemental irrigation in Dinajpur District: The deficiency of water at different growing stages of

BRRI dhan33 and BRRI dhan34 for Dinajpur district is given in Table 8 and Table 9, respectively.

**Table 8.** Supplemental irrigation for BRRI dhan33 in Dinajpur District (Rainfall and ET<sub>c</sub> at 75% probabilitylevel)for two different transplanting times

	BRRI dhan33										
		1 <sup>st</sup> tr	ansplant			2 <sup>nd</sup> transplant					
Stage	R.f <sup>*</sup>	ET <sub>c</sub> *	S.I*	Remarks	R.f	ET <sub>c</sub>	S.I	Remarks			
	(mm)	(mm)	(mm)		(mm)	(mm)	(mm)				
Establishment	50	30	_	No need of	100	38	_	No need of			
stage				irrigation				irrigation			
Development	130	120	_	No need of	95	105	_	No need of			
stage				irrigation				irrigation			
Mid stage	123	130	7	Irrigation is	19	121	102	Irrigation			
				needed				is needed			
Late stage	15	46	31	Irrigation is	0	30	30	Irrigation			
				needed				is needed			

\*R.f-Rainfall, ET<sub>c</sub>-Actual crop evapotranspiration, S.I – Supplemental irrigation

 Table 9. Supplemental irrigation for BRRI dhan34 in Dinajpur District (Rainfall and ET<sub>c</sub> at 75% probability level) for two different transplanting times

		BRRI dhan34											
		ansplant		2 <sup>nd</sup> transplant									
Stage	R.f <sup>*</sup>	ET <sub>c</sub> *	S.I*	Remarks	R.f	ET <sub>c</sub>	S.I	Remarks					
	(mm)	(mm)	(mm)		(mm)	(mm)	(mm)						
Establishment	50	42	_	No need of	25	38	13	Irrigation					
stage				irrigation				is needed					
Development	122	188	66	Irrigation	306	169	_	No need of					
stage				is needed				irrigation					
Mid stage	120	99	_	No need of	105	121	16	Irrigation					
				irrigation				is needed					
Late stage	0	34	34	Irrigation	0	32	32	Irrigation					
				is needed				is needed					

\*R.f-Rainfall, ET<sub>c</sub>-Actual crop evapotranspiration, S.I – Supplemental irrigation

For BRRI dhan33 (Table 8), based on dependable rainfall and actual crop evapotranspiration at 75% probability level, the deficiency of water occurred during the mid-stage and late stage for 1<sup>st</sup>(Figure 5)and 2<sup>nd</sup>transplanting time(Figure 6). Similarly, the water deficiency period for BRRI dhan34 (Table 9) was detected as development stage and late stage for 1<sup>st</sup> transplanting (Figure 7) and development stage for 2<sup>nd</sup>

transplanting time (Figure 8). About 80% of the total rainfall occurred during the monsoon period. The monsoon season starts mainly in the June and continues up to October. Hence, it is observed that the water deficiency mainly occurred after the October in the mid stage and late stage. Proper arrangement of supplemental irrigation can bring successful rice production.

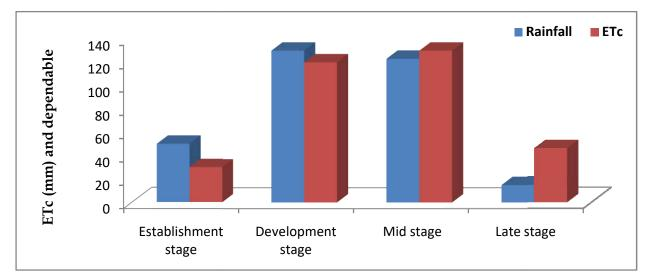
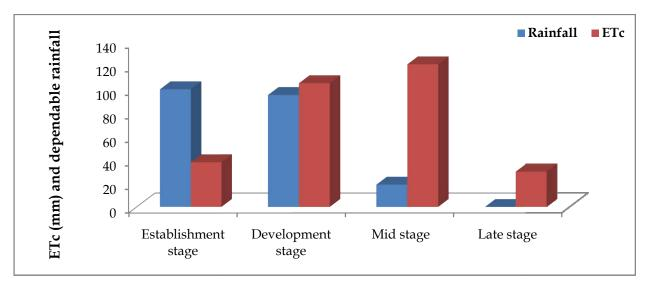


Figure 5. Dependable rainfall at 75% probability as compared to ET<sub>c</sub>atinitial, development, mid and late stages of BRRI dhan33 for 1<sup>st</sup> transplanting time in Dinajpur district



**Figure 6.** Dependable rainfall at 75% probability as compared to ET<sub>c</sub>atinitial, development, mid and late stages of BRRI dhan33 for 2<sup>nd</sup> transplanting time in Dinajpur district

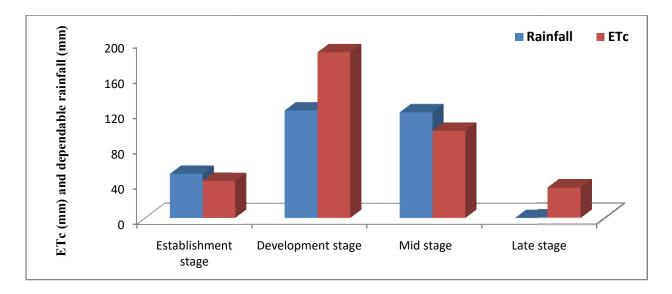
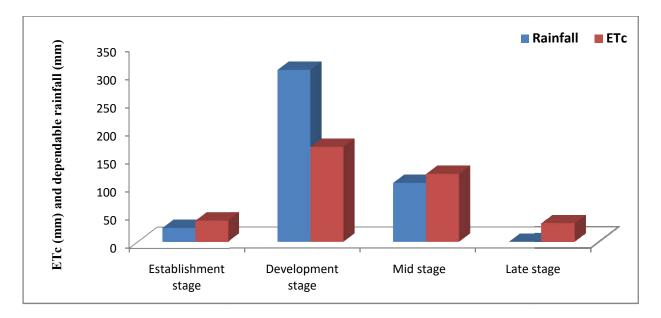


Figure 7. Dependable rainfall at 75% probability as compared to ET<sub>c</sub>atinitial, development, mid and late stages of BRRI dhan34 for 1<sup>st</sup> transplanting time in Dinajpur district



**Figure 8.** Dependable rainfall at 75% probability as compared to ET<sub>c</sub>atinitial, development, mid and late stages of BRRI dhan34 for 2<sup>nd</sup> transplanting time in Dinajpur district

## Conclusions

Actual crop evapotranspiration,  $ET_c$ , of BRRI dhan33 for 1<sup>st</sup> transplanting time varied from 263 to 461 mm and 234 to 425 mm in Bogra and Dinajpur districts,

respectively. For BRRI dhan34, the variations of  $ET_c$  in Bogra and Dinajpur districts were 318 to 509 mm and 262 to 477 mm, respectively for 1<sup>st</sup> transplanting time. In Bogra district, there was mostly decreasing trend of rainfall during the rice growing period. But, for Dinajpur district, there was mostly increasing trend of rainfall during the growing period. For BRRI dhan33, supplemental irrigation was needed mainly in mid and late stages for both districts. For BRRI dhan34, supplemental irrigation was needed in development, mid and late stages for both districts.

## References

- Allen RG, Pereira LS, Raes D, Smith M (1998). Crop Evapotranspiration: Guidelines for Computing Crop Water Requirements. FAO Irrigation and Drainage Paper 56, FAO, Rome.
- BRRI (Bangladesh Rice Research Institute). 1991. Rice Yield and Environmental Data. Annual report, Bangladesh Rice Research Institute, Joydebpur, Gazipur.
- BRRI (Bangladesh Rice Research Institute). 2006. AdhunikDhanerChash, Bangladesh Rice Research Institute, Joydebpur, Gazipur.

- FAO (Food and Agriculture Organization). 2006. Crop Evapotranspiration (guidelines for calculating crop water requirements), Irrigation and Drainage paper No. 56., Rome, Italy.
- IPCC (Intergovernmental Panel on Climate Change). 2007. Impacts, Adaptation and Vulnerability. Contribution of Working Group II to the Fourth Assessment Report of the Intergovernmental Panel on Climate Change. In: Parry, M.L. Canziani, O.F. and Palutikof, J.P. (Ed), Cambridge University Press, Cambridge. Available via DIALOG. Accessed on December 23, 2008.
- Peterson TC, Golubev VS, Groisman PY (1995). Evaporation Losing its Strength, Nature, 377: 687-688.